



















# Volkswagen Commercial Vehicles' Van Centres. Working with you.



You're more than a customer. To us, you're a partner. We know that when you choose Volkswagen Commercial Vehicles, you're looking for more. You want a van that looks after itself, while you take care of business. By being there, knowing how you work and what you need, we can support your plans year after year. This partnership lasts as long as your ownership, with a vehicle and a team that's with you for the journey.

#### Our dedicated network of Van Centres.

Over 60 Van Centres and 30 Authorised Repairers means you're only around 45 minutes on average from our door.

### **Everything for the job** and the journey.

#### The right van.

We're commercial vehicle experts and finding the right van for your business is what makes us tick. We'll guide you through the range, take you on a test drive and cover all the options.

#### The right accessories.

From mudflaps to sat navs, plylining to roof racks, we'll work with you to create the perfect van - keeping everything 100% Volkswagen to aid high residuals.

#### The right finance.

Every business is different, so we stay flexible, with a range of finance packages to choose from. Depending on your preference, we'll go through the options to find the one that suits you best.

#### The right support.

Nothing matters more than keeping you mobile, so our servicing options are built around you, including extended opening hours and mobile service vans. You'll also enjoy three-years' free 24/7 Roadside Assistance with your new van.

#### The right service.

We understand it's the little things that make the difference, so we set high standards. We'll call you when we say, keep you informed on delivery dates and support you long after purchase.

#### And there's more...

We offer a lot more than you might think. From cost-effective van rental or an air conditioning recharge, to a wide selection of premium and budget replacement tyres, if we're not able to help, we'll try and point you in the right direction!



For more information on accessories, finance, service, support and warranties, please refer to the Service and warranties section.



























# Intelligent driver assistants give you peace of mind.

Driving the Transporter 6.1 offers high levels of safety and peace of mind, thanks to a host of standard and optional driver assistance systems. Whether you require assistance when parking, driving, changing lanes or towing a trailer, the latest assistants monitor the situation, taking preventative action in critical situations.



#### Park Assist.1,2

Park Assist aids positioning into parking spaces. When reverse is engaged, the vehicle assumes control of the steering. All that's required of the driver is to operate the pedals, whilst keeping a good lookout.



#### Trailer Assist. 1,2,3

Trailer Assist automatically manoeuvres the vehicle and trailer during parallel and reverse parking, only in combination with tow bar preparation or removable and lockable tow bar.



#### Side protection.1,2,4

As part of Park Assist, Side protection monitors the vehicle's sides and alerts you with visual and audible warnings if you're getting too close to other vehicles, pillars, walls or pedestrians.



#### Crosswind Assist.<sup>2</sup>

As part of the standard **Electronic Stabilisation** Programme (ESP), Crosswind Assist applies adaptive braking intervention when the vehicle encounters a strong crosswind.



Assistance

Transporter 6.1 panel van and kombi van

Transporter 6.1 chassis cab and dropside

Optional

upholstery

& connectivity information Price list

Finance options

insurance, servicing &

warranties
























#### Adaptive Cruise Control (ACC).2,5

Standard on Highline and optional on Startline. Adaptive Cruise Control uses a front radar to measure the distance (up to 120 metres) and speed relative to vehicles driving ahead. It automatically regulates the pre-set distance. ACC also includes the Front Assist with City Emergency Braking System. This detects critical distances, warns of hazardous situations and when necessary, a speed of up to 18mph triggers emergency braking.



#### Traffic Sign Recognition.1,2

Detects road signs and informs the driver. Optionally available in combination with the Discover Media navigation system.



#### Active Lane Assist. 1,2,3,4

Active Lane Assist countersteers the vehicle if the driver unintentionally drifts from a lane. The system also emits audible and visual warnings via the multi-function display to alert the driver of danger.



#### Rear Traffic Alert. 1,2,3,4

As part of Active Lane Assist, Rear Traffic Alert helps by emitting an audible warning when reversing out of a parking space if another vehicle is approaching. If the driver fails to respond, the system intervenes and applies braking to help avoid a collision.




#### Tyre pressure monitoring system.<sup>1,2</sup>

Displays the current pressure for every tyre and warns of deviations from the set pressure.



#### Hill Descent Assist. 1,2,6

Allows you to descend slopes in a safe, controlled way by regulating the engine speed and applying the brakes as necessary.



Working with you Design

Assistance . .

Choose your van Transporter 6.1 panel van and kombi van

Transporter 6.1 chassis cab and dropside

Customised

4MOTION

Optional equipment Business Pack

Paint & upholstery Wheels

Infotainment & connectivity

Technical information Price list

Finance options

Finance. insurance, servicing &

warranties



















# So which model do you need? Choose your van.

#### Your van.

You probably already have an idea about what you need from your ideal van and what you'll need to carry. Likewise, you're sure to have an idea about what's the heaviest, tallest, widest or longest load you'll need to get into your vehicle. If you're a Fleet Manager, then you'll probably need a variety of options and maybe more than one vehicle. Bearing these factors in mind, the information featured on these pages is designed to help as a quick guide to which vehicle may be the closest match to your own specific requirements.

#### Two trimlines.

There are two trimlines available, from the robust Startline to the luxurious Highline, each delivering its own distinct feel and offering solutions for a vast range of tasks.

#### Your choice.

And remember, that's not all. Every Transporter is available with a wide range of options and accessories – all designed to further help tailor your vehicle to your own particular needs. So which model do you need?

#### How to select your van:

- 1. Think about the maximum length and height of your load. This will help you choose a wheelbase and roof height. If you need to carry more than two passengers, you'll need to consider choosing a Transporter kombi crew van.
- **2.** In the Technical information section you'll see **payload** ranges. Think about the heaviest load you need to carry. This will help you choose what's suitable (for instance a T30). *Please click here.*
- **3.** From the two **trimlines** available, decide which one is right for you. *Please click here for Startline. Please click here for Highline.*
- **4.** Take a look at the Price list information section to discover which **engines and options** are available for your chosen van. **Please click here.**

#### Short wheelbase normal roof.



Load length<sup>1</sup>: 2,572mm Load width: 1,700mm Load height: 1,410mm

5.8m³ load area volume.

#### Long wheelbase normal roof.



Load length<sup>1</sup>: 2,975mm Load width: 1,700mm Load height: 1,410mm **6.7m³** load area volume.

#### Long wheelbase high roof.



Load length<sup>1</sup>: 2,975mm Load width: 1,700mm Load height: 1,940mm 9.3m³ load area volume.

Please note: The Transporter 6.1 kombi crew van's load dimensions vary slightly from the Transporter 6.1 panel van figure shown. For further information about dimensions, please refer to the Technical information section.

1 Please note: load length is based on vehicles without a bulkhead. The bulkhead can be removed at no extra cost.

Working with you Design

Assistance systems

Choose your van Transporter 6.1 panel van and kombi van Transporter 6.1 chassis cab and dropside

Customised

4MOTION

Optional equipment

Business Pack

Paint & upholstery

Wheels

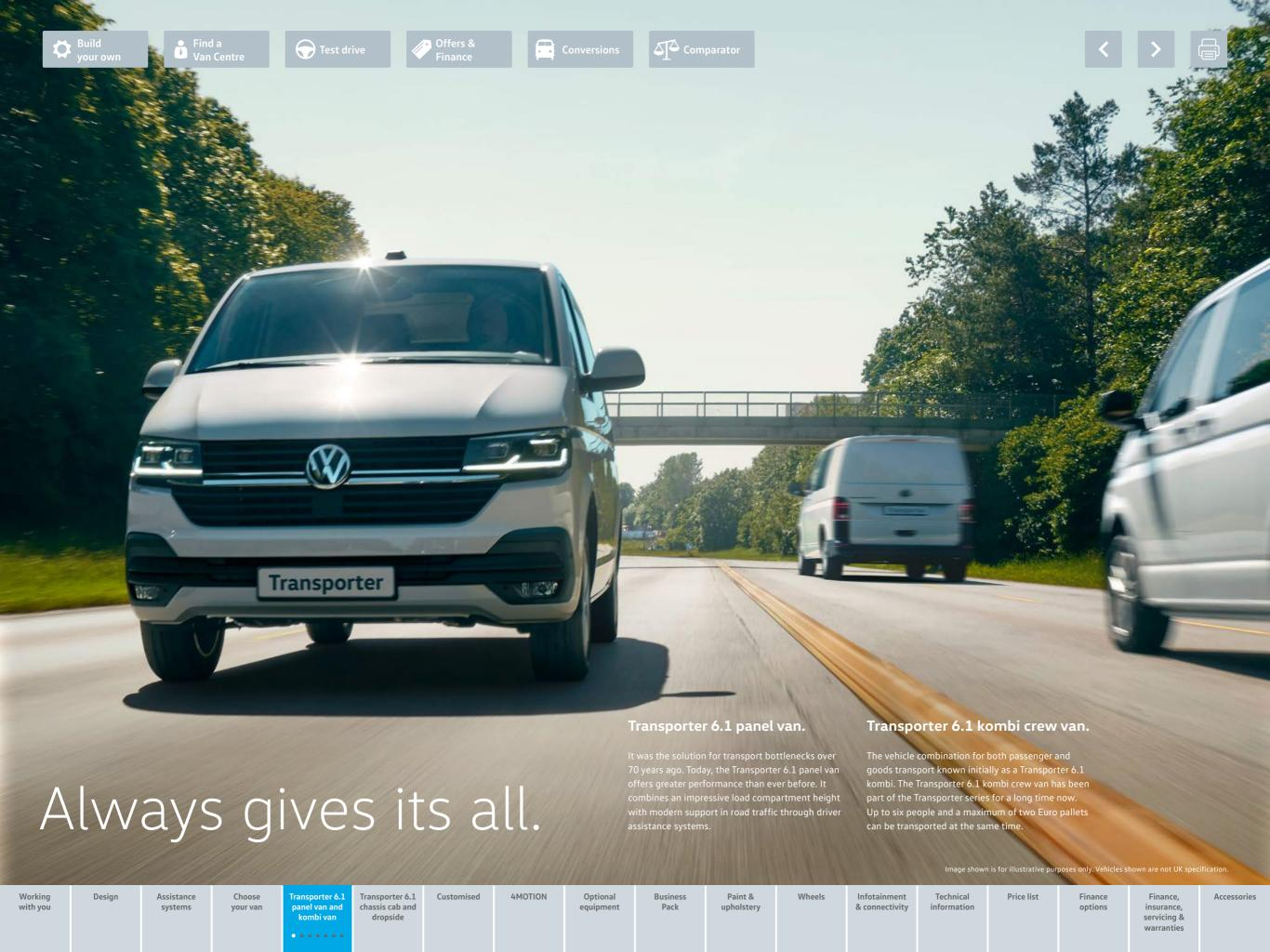
Infotainment & connectivity

Technical information

Price list

Finance options

Finance, insurance, servicing & warranties





















# Space for everything.

## Transporter 6.1 panel van

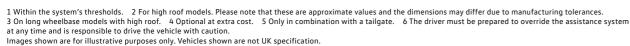
Full load. Heavy traffic. Many stops. The Transporter 6.1 panel van offers practical assistance for all these things. With its especially low loading sill, impressive load room height and its intelligently designed load securing options, it offers ideal working conditions. With the electromechanical power steering system, it now offers even more helpful driver assistance systems when on the road.




#### Highlights of the Transporter 6.1 panel van

- Crosswind Assist<sup>1</sup>
- · Ergonomic workplace
- · Maximum trailer weight up to 2.5T
- · Payload up to 1.3T
- Space for up to three Euro pallets
- · Two wheelbases and two roof heights
- · Up to 1,940mm load compartment height2
- Up to 3.2T gross vehicle weight (GVW)
- · Up to 9.3m3 load compartment volume3





ransporter 6.1





Choose

kombi van

Transporter 6.1 chassis cab and dropside

4MOTION

Optional

Business Pack

Paint & upholstery

Infotainment & connectivity

Technical information Price list

Finance options

insurance,

servicing & warranties

























- 1 Please note that these are approximate values and the dimensions may differ due to manufacturing tolerances.
- 2 Only available with mechanically operated sliding doors.
- Images shown are for illustrative purposes only. Vehicles shown are not UK specification.



Working with you Design

Assistance systems

Choose your van Fransporter 6.1 panel van and kombi van

Transporter 6.1 chassis cab and dropside

Customised

4MOTION

Optional equipment Business Pack

Paint & upholstery Wheels

Infotainment & connectivity

Technical information Price list

Finance options

Finance, insurance, servicing &

warranties




























Images shown are for illustrative purposes only. Vehicles shown are not UK specification.

Working with you Design Assistance systems

Choose your van

Transporter 6.1 panel van and kombi van

Transporter 6.1

chassis cab and dropside

Customised

4MOTION

Optional equipment Business Pack

Paint & upholstery Wheels

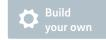
Infotainment & connectivity

Technical information Price list

Finance options

Finance, insurance, servicing &

warranties











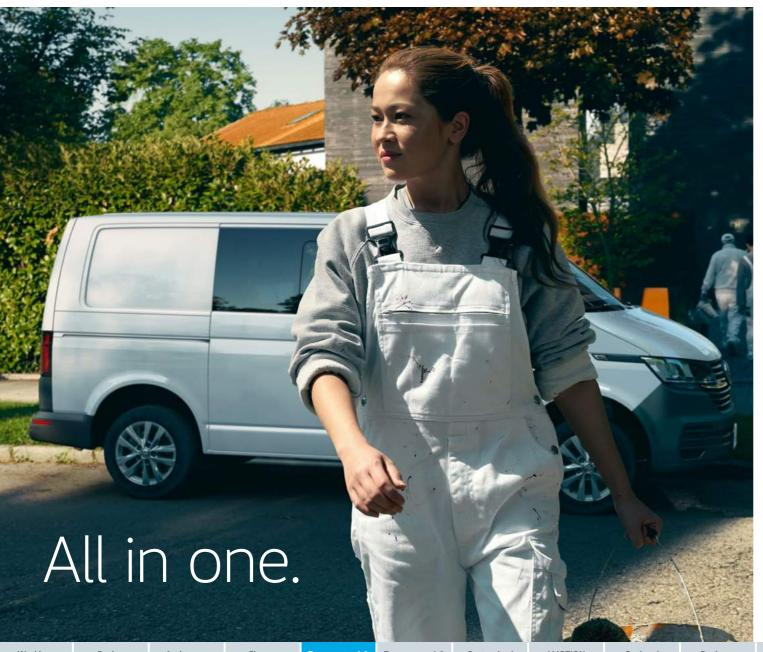








# Transporter 6.1 **kombi crew van**





Changing tasks. Changing teams. Changing work materials. The Transporter 6.1 kombi crew van offers the necessary flexibility. With two single front seats and a removeable three-seater bench in the second row, it combines the functions of a panel van and kombi crew van. The Startline and Highline interior equipment options offer a choice of comfort levels.

#### Highlights of the Transporter 6.1 kombi crew van

- Five or six seats
- · LED lights in the passenger compartment
- · Registered as a commercial vehicle
- · Sliding window in the sliding door
- · Space for up to two Euro pallets behind bench1
- · Three-seater bench seat in second row
- Up to 1,967mm<sup>1,2</sup> load compartment length
- Up to 4.4m³ load compartment volume¹

1 On long wheelbase models. 2 Measured at the floor height of the vehicle floor. Please note that these are approximate values and the dimensions may differ due to manufacturing tolerances.

Images shown are for illustrative purposes only. Vehicles shown are not UK specification.

with you

Assistance systems

Choose your van ransporter 6.1 kombi van

Transporter 6.1 chassis cab and dropside

Customised

4MOTION

Pack

Paint & upholstery Wheels

Infotainment & connectivity

Technical information Price list

Finance options

Finance. insurance, servicing &

warranties















Starting from

£23,350†





click here

### Transporter 6.1 panel van **Startline**

#### Standard equipment



#### Wheels

16 inch steel wheels 205/65 R16 tyres with low rolling resistance Steel spare wheel

Tool kit and jack

#### Exterior

Electrically adjustable and heated exterior door mirrors

Grey bumpers with exterior door mirror housings and door handles in Black

H7 twin halogen headlights

Radiator grille with double chrome trim strip

#### Air conditioning and sun protection

Allergen filter

Electronically controlled heating system

Heat-insulating windows in cab



#### Driver's workplace

Dash panel with open stowage compartments, drink holders and lockable glovebox

Dimmable dashboard illumination

'Double Grid' cloth seat upholstery in Titanium Black

Driver's seat with armrest, height adjustment and 4-way manual lumbar support

Dual passenger bench seat

Durable rubber floor in the cab

Electric windows in the cab

Folding grab handles on roof frame

Leather trimmed multi-function steering wheel with height and longitudinal adjustment

LED interior lighting with two reading lights in the roof console

Sun visors and airbag label on front passenger sun visor



#### Infotainment and connectivity

Composition Colour DAB+ radio system with 6.5 inch touch-screen and four loudspeakers, SD card slot, Bluetooth® hands-free and two USB interfaces (type-C) in dashboard

Multi-function display Plus with black and white display

Volkswagen App-Connect

#### Load compartment

Folding lashing rings for load restraint system, reinforced (ISO 27956)

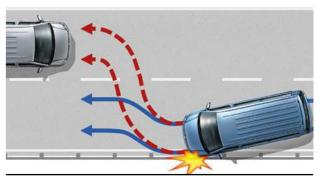
Full height steel bulkhead, without window

Half-height side trim panels and roof trim panels made

Interior lighting with LED technology in load compartment

Rear wing doors without window apertures

Sliding door on the left in load compartment



#### Driver assistance, safety and electrical

Automatic Post-Collision Braking System<sup>1</sup>

Brake Assist system

Central locking system with two remote control folding keys and interior operation

Crosswind Assist

Cruise control including speed limiter

Daytime running lights

Driver Alert system

Driver and front passenger airbags with front passenger's

airbag deactivation button

eCall emergency system

Electromechanical steering

Electronic Stabilisation Programme<sup>1</sup> (ESP), Anti-lock Braking System (ABS), Traction Control System (ASR), Electronic

Differential Lock (EDL) and Hill Start Assist<sup>1</sup>

Engine immobiliser

Front Assist with City Emergency Braking System<sup>1</sup>

Start-stop system with regenerative braking

Single-tone horn

Warning light and buzzer for front seat belts if unfastened

### Transporter 6.1 kombi crew van **Startline**

#### Standard equipment in addition to panel van

Dimmable interior rear-view mirror

Full height side trim panels in the load compartment

Illuminated steps in load/passenger compartment

ISOFIX and top tether child seat anchors for the outer seats of the three-seater bench seat

Assistance

Rear window in tailgate with heat-insulating glass, heated with wiper and washer system

Rubber floor covering in the passenger compartment with loading edge protection in rear

Side sliding windows in the second row, left and right

Tailgate closing with unlatching from the inside

Two individual seats at the front and a folding three-seater bench seat at the rear in the 2nd row

Tyre pressure loss indicator



Starting from

Volkswagen Commercial Vehicles may change RRPs at any time (this includes where there are government changes in regulation and/or legislation). There may be a delay to any RRP displaying correctly on our materials. Always obtain prices from your chosen authorised Van Centre. † Basic RRP excluding VAT. Detailed information regarding tyre efficiency labelling and technical specifications on all potential tyre fitments can be found by visiting the Volkswagen Commercial Vehicles online car configurator at www.volkswagen-vans.co.uk/en/configurator.html

Working with you

Design

systems

Choose your van ransporter 6.

Transporter 6.1 chassis cab and dropside

Customised

Ontional

Pack

Rusiness Paint & upholstery

Infotainment & connectivity

click here

Technical information Price list

Finance options

Finance insurance, servicing & warranties




















### Transporter 6.1 panel van Highline

#### Standard equipment in addition to Startline











16 inch 'Clayton' alloy wheels 61/2J x 16. In Silver with 205/65 R16 tyres.

17 inch 'Devonport' alloy wheels 7J x 17. In Silver with 215/60 R17 tyres. (T32 204PS only)

Lockable wheel bolts

#### Exterior

Automatic headlight activation with separate daytime running lights, leaving home and manual coming home function Body-coloured exterior door mirror housings, door handles and bumpers Electrically foldable exterior door mirrors

Front fog lights with cornering function

Windshield wiper intermittent control with rain sensor

#### Driver's workplace

Additional 12V socket in dashboard

Auto-dimming interior rear-view mirror

'Bricks' cloth seat upholstery in Titanium Black

Entry handle on A-pillar on driver's and front passenger's side Illuminated glovebox

One waste bin in door storage compartment

Sun visors with mirror and airbag label on front passenger sun visor

#### Air conditioning and sun protection

Climatic air conditioning system

Laminated windshield, heated



#### Driver assistance, safety and electrical

Adaptive Cruise Control (ACC) with speed limiter including Front Assist with City Emergency Braking System<sup>1</sup> Anti-theft alarm system with interior monitoring in cab,

backup horn, towing protection and SAFELOCK

Parking sensors, front and rear

# Transporter 6.1 kombi crew van Highline

#### Standard equipment in addition to panel van

Armrests for both front seats

Working

Manual height adjustment for both front seats

Manually adjustable lumbar support for both front seats

Privacy glass from the B-pillar, heat-insulating glass (green) in front





Volkswagen Commercial Vehicles may change RRPs at any time (this includes where there are government changes in regulation and/or legislation). There may be a delay to any RRP displaying correctly on our materials. Always obtain prices from your chosen authorised Van Centre. † Basic RRP excluding VAT. Detailed information regarding tyre efficiency labelling and technical specifications on all potential tyre fitments can be found by visiting the Volkswagen Commercial Vehicles online car configurator at www.volkswagen-vans.co.uk/en/configurator.html

with you systems

Assistance

Choose

ransporter 6.1 kombi van

Transporter 6.1 chassis cab and dropside

Customised

4MOTION

Ontional

Paint & upholstery

Rusiness

Pack

Infotainment & connectivity

Technical information

Price list

Finance options

Finance, insurance, servicing & warranties












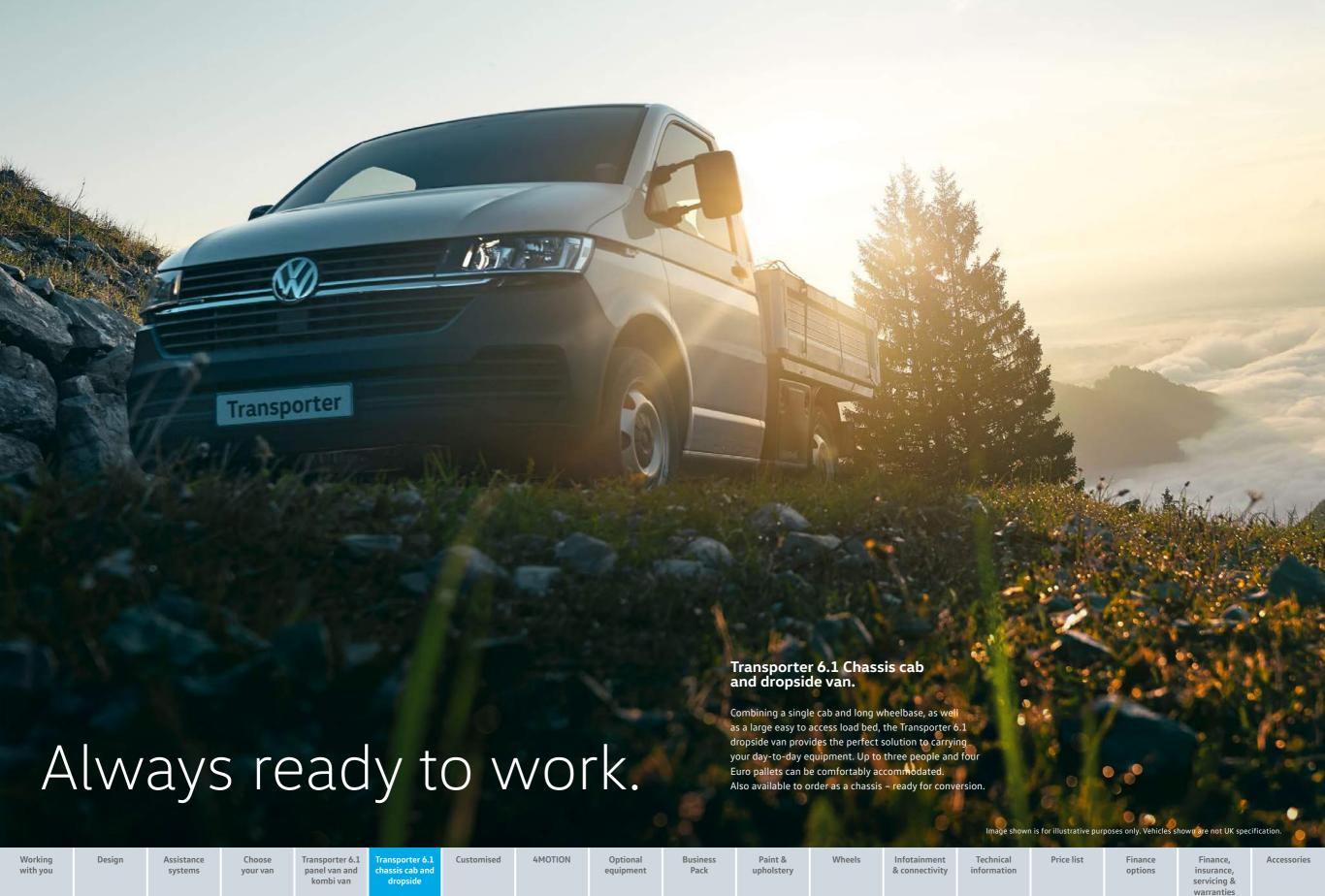






























# Carry everything.

Whether it's heavy equipment or a heavy load, the Transporter Single cab Dropside van offers enormous potential for all these challenges. With the ability to climb a grade of 37° and carry a payload of up to 1,162 kg, it will let hardly anything get in its way. Add to that a variety of equipment options, you can adapt the dropside to suit the job.

#### Highlights of the Transporter Dropside

- · Extra durable quality with a non-slip and water-repellent platform
- · Largest platform choice in the segment
- · For one to three people plus equipment
- · Low-loader option available
- · 8 lashing eyes for securing loads safely
- 5.7 m<sup>2</sup> load platform area





Working with you Design

Assistance systems

Choose your van Transporter 6.1 panel van and kombi van

ransporter 6.1 dropside

Customised

Pack

Paint & upholstery

Infotainment & connectivity

Technical information Price list

Finance options

Finance. insurance, servicing & warranties



















click here

for more

### Transporter 6.1 Chassis cab **Startline**

#### Standard equipment





17 inch steel wheels 215/60 R17 tyres with low rolling resistance Steel spare wheel

Tool kit and jack

#### Exterior

Electrically adjustable and heated exterior door mirrors

Grey bumpers with exterior door mirror housings and door handles in Black

H7 twin halogen headlights

Radiator grille with double chrome trim strip

75 litre fuel tank with lockable cap.

#### Air conditioning and sun protection

Allergen filter

Electronically controlled heating system

Heat-insulating windows in cab



#### Driver's workplace

Dash panel with open stowage compartments, drink holders and lockable glovebox

Dimmable dashboard illumination

'Double Grid' cloth seat upholstery in Titanium Black

Driver's seat with armrest, height adjustment and 4-way manual lumbar support

Dual passenger bench seat

Durable rubber floor in the cab

Electric windows in the cab

Folding grab handles on roof frame

Leather trimmed multi-function steering wheel with height and longitudinal adjustment

Starting from

£24,580†

LED interior lighting with two reading lights in

the roof console

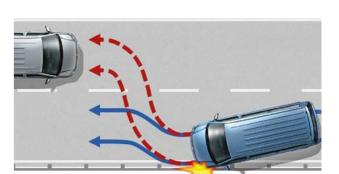
Sun visors and airbag label on front passenger sun visor

# 1LIVE

#### Infotainment and connectivity

Composition Audio radio with USB/iPod connection and Bluetooth®.

Multi-function display Plus with black and white display



Starting from

£26,160†

#### Driver assistance, safety and electrical

Alternator 180 A

Automatic Post-Collision Braking System<sup>1</sup>

Brake Assist system

Central locking system with two remote control folding keys and interior operation

Cruise control including speed limiter

Daytime running lights

Driver Alert system

Driver and front passenger airbags with front passenger's airbag deactivation button

Electromechanical steering

Electronic Stabilisation Programme<sup>1</sup> (ESP), Anti-lock Braking System (ABS), Traction Control System (ASR), Electronic Differential Lock (EDL) and Hill Start Assist<sup>1</sup>

Engine immobiliser

Front Assist with City Emergency Braking System<sup>1</sup>

Start-stop system with regenerative braking

Single-tone horn

Warning light and buzzer for front seat belts if unfastened

### Transporter 6.1 dropside **Startline**

#### Standard equipment in addition to chassis cab



Rear step

8 folding lashing rings for load restraint system, reinforced (ISO 27956)

Volkswagen Commercial Vehicles may change RRPs at any time (this includes where there are government changes in regulation and/or legislation). There may be a delay to any RRP displaying correctly on our materials. Always obtain prices from your chosen authorised Van Centre. † Basic RRP excluding VAT. Detailed information regarding tyre efficiency labelling and technical specifications on all potential tyre fitments can be found by visiting the Volkswagen Commercial Vehicles online car configurator at www.volkswagen-vans.co.uk/en/configurator.html

Working with you



Assistance systems

Choose your van Transporter 6.1 panel van and

ransporter 6.1 dropside

Customised

Ontional

click here for more

> Rusiness Pack

Paint & upholstery

Infotainment & connectivity

Technical information Price list

Finance options

Finance. insurance, servicing & warranties



















# More customised.



Working with you

Assistance systems

Transporter 6.1 panel van and kombi van

Transporter 6.1 chassis cab and dropside

Optional

Business Pack

Paint & upholstery

Infotainment & connectivity

Technical information

Price list

Finance options

Finance, insurance, servicing & warranties



















# Moving big things.

Towing and 4MOTION.





**4MOTION all-wheel drive.**<sup>1,2</sup> The all-wheel drive automatically adapts the power transmission to the respective driving situation via an electronically controlled multiplate clutch on the rear axle. The low system weight provides optimum vehicle handling and increased driving dynamics.

Mechanical differential lock.<sup>1,3</sup> As additional support for the 4MOTION all-wheel drive<sup>1,2</sup>, a mechanical differential lock is available for the rear axle. This makes it easier to pull away in difficult off-road conditions and makes the Transporter 6.1 one of the most capable all-terrain vehicles in its class.

**Maximum trailer weight up to 2.5T.** Maximum trailer weights of up to 2.5T are possible in combination with the six and seven-speed gearboxes.

**Tow bar.**<sup>1</sup> Tow bar preparation is available, or if you require greater flexibility a removable option is also available.

**Trailer stabilisation.** <sup>1,4,5</sup> Automatically intervenes if the trailer starts to swing, applying brakes where necessary to ensure the trailer is stabilised.

1 Optional at extra cost. 2 Not available for all engines. 3 Only available in conjunction with 4MOTION all-wheel drive. 4 Within the system's thresholds. 5 Only available in conjunction with a tow bar or with tow bar preparation. Images shown are for illustrative purposes only. Vehicles shown are not UK specification.

Working with you Design

Assistance systems

Choose your van Transporter 6.1 panel van and kombi van Transporter 6.1 chassis cab and dropside

Customised

ised 4MOTION

Optional equipment

Business Pack Paint & upholstery

Wheels

Infotainment & connectivity

Technical information

Price list

Finance options

Finance, insurance, servicing &

warranties



















# **Options**

### Exterior

01 Exterior pack. Body-coloured exterior door mirrors, door handles and bumpers add a stylish and enhanced appeal. | S | H |

02 Electrically adjustable, heated and folding exterior door mirrors. Fold automatically inward towards the vehicle when the vehicle is locked by means of the remote control key. | S | **H** |

03 | 04 LED headlights with separate daytime running lights and LED tail lights. Long-life and energy-saving LED technology for vehicles with tailgate. | H |

H7 twin halogen headlights (not shown). Ensure optimum visibility at night thanks to long range and excellent lateral illumination. |S|H|









## Driver's workplace

05 LED interior lighting with two reading lights in the roof console. Provide pleasant light for working. |S|H|

Dual passenger seat in cab with integrated storage compartment (not shown). A fold-out stowage compartment with drink and pen holder is integrated in the backrest. | S | H |

Multi-function display Plus (not shown). Displays current information, including the outside temperature, range, average speed and fuel consumption. | S | H |

Digital tachograph (not shown). Complies with the EU Directive for motor vehicles valid since June 2019. | S | H |

06 Leather trimmed multi-function steering wheel. Makes it easier to operate various systems when driving. | S | H |

Electromechanical power steering (not shown). The speed-sensitive power steering improves the driving feeling and safety. | S | H |

Additional 12V socket in the centre storage compartment (not shown). Supplies smartphones and other electrical devices with 12V DC. |S|H|





Standard Optional at extra cost | S | Transporter 6.1 Startline | H | Transporter 6.1 Highline

Images shown are for illustrative purposes only. Vehicles shown are not UK specification.

Working with you

Design

Assistance systems

Choose your van

Transporter 6.1 panel van and

Transporter 6.1 chassis cab and dropside

Customised

4MOTION

. . . .

Rusiness Pack

Paint & upholstery

Wheels

Infotainment & connectivity

Technical information Price list

Finance options

Finance, insurance, servicing &

warranties



















# **Options** (continued)

### Load compartment, passenger compartment and load platform



01 Anti-slip, washable rubber floor. Increases safety through an anti-slip surface that extends over the loading sill and the step lighting. | S | H | kombi crew van. | S | H | panel van.

02 Reinforced lashing eyes (folding). Allows loads to be optimally secured on the floor with a high maximum tensile force of 470 daN. Not available for kombi crew van models.

03 Tow bar, removable, maximum trailer weight up to 2.5T, including trailer stabilisation.1,2 Can be fitted or removed quickly and easily. | S | H |



High side panel trim - hardboard (not shown). Full-height protection of the side panels from the floor to the roof frame. [S]H | kombi crew van. | S | H | panel van.

Sliding door, right side (not shown). Speeds up loading and unloading and increases comfort for getting in and out of the vehicle. | S | H |

Electric power latching for sliding doors (not shown). Makes it easier to close the sliding doors. | S | H |

Electric sliding doors (not shown). Also work reliably on uphill and downhill gradients and feature a roll-back function to prevent any injuries. Available on kombi crew van models only.



04 Universal floor (for fittings). The ideal preparation for subsequent installation of cabinet systems from various manufacturers<sup>3</sup>. Special adapters<sup>6</sup> in the recesses in the floor covering permit flexible installation of cabinet systems at any time without gluing or drilling. Subsequent removal of the floor leaves only minimum traces. Optional on panel van models. | S | H |

1 The maximum trailer weight varies depending on the engine. 2 Within the system's thresholds. 3 The respective body builder is responsible for the correct and safe installation of the cabinet systems installed on the universal floor. 4 Not included with delivery. Images shown are for illustrative purposes only. Vehicles shown are not UK specification.

Standard Optional at extra cost | S | Transporter 6.1 Startline | H | Transporter 6.1 Highline

Working with you Design

Assistance systems

Choose your van

Transporter 6.1 panel van and

Transporter 6.1 chassis cab and dropside

Customised

4MOTION

Optional

Rusiness Pack







Technical

information

Price list

Finance options

Finance, insurance, servicing &

warranties



















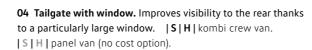
# **Options** (continued)

# Load compartment, passenger compartment and load platform (continued)

**01 High partition, closed.** Fully separates the load compartment from the cab. Standard on panel van models only. Not available for kombi crew van models. | S | H |

02 Partition, high with window. The window is made of safety glass. Optional on panel van models only. Not available for kombi crew van models. |S|H|

**03 Tailgate without window.** Allows convenient loading and unloading with a large opening height of maximum 2,200mm<sup>1</sup>.



**Electric tailgate.**<sup>2</sup> Can be operated with the vehicle key for convenient and safe handling. Sensors detect whether the tailgate has sufficient space to open and the roll-back function stops the tailgate from closing if it encounters an obstacle. Not available on Startline panel van models. | S | H |











**05 Rear wing doors.** Standard on panel van models and any model ordered with a high roof.

|S|H| high roof kombi crew van only.

| S | H | panel van.

**06** Rear wing doors with window. Extend the field of vision thanks to a narrow centre pillar in combination with extra wide windows. Only available on kombi crew van models. Not available for panel van models. | S | H |

1 Please note that these are approximate values and the dimensions may differ due to manufacturing tolerances.

2 Only in conjunction with central locking, heated rear window, rear windscreen wiper and Parking sensors, front and rear Images shown are for illustrative purposes only. Vehicles shown are not UK specification.

Standard Optional at extra cost | S | Transporter 6.1 Startline | H | Transporter 6.1 Highline

Working with you Design

Assistance systems

Choose your van Transporter 6.1 panel van and kombi van Transporter 6.1 chassis cab and dropside

Customised

4MOTION

Optional Juipment

Business P Pack up

Paint & upholstery

Wheels

Infotainment & connectivity

Technical information

Price list

: Fi

Finance options

Finance, Accessories insurance, servicing &

warranties



















# **Options** (continued)

# Air conditioning and glass

Heated driver and front passenger's seats. These are separately controllable and heats the seat cushion and backrest surfaces. Also available for the two-seater front passenger bench seat. | S | H |

Heated windscreen. Ensures good visibility in cold and damp weather. The heating elements are integrated into the window.

Heated rear window. Quickly and reliably ensures a clear view to the rear. | S | H | kombi crew van. | S | H | panel van.

Supplementary heating system (passenger/load compartment). Increases heating output with a second heat exchanger and a vent at the C-pillar. | S | H |

Auxiliary air heater. This is programmed via the central control units or remote control and keeps the interior pleasantly warm for up to 48 hours in continuous operation with 2,500 watt. | S | H |

Air conditioning system in the cab with electronic control.

You can use the infinitely adjustable control to set your preferred comfortable temperature. | \$ | H |

Battery and alternator with increased capacity. The alternator power is increased to up to 250 A and the battery power to 92 Ah.

Sliding windows (in sliding doors). New handles make it even easier to open and close the side windows. Standard on kombi crew van models and not available on panel van models. | S | H |

01 Privacy glass. Available for kombi crew van models, privacy glass filters out sunlight and makes it difficult for outsiders to observe who or what is in the rear, by means of tinted windows in the passenger compartment. | S | H |



# Safety systems



02 eCall. Following an accident, automatically sends the time, location and number of vehicle occupants to an emergency call centre and establishes a voice connection. The system is activated by a crash sensor or manually via the emergency call button. If the driver doesn't respond, eCall automatically informs the emergency services. | S | H |

Driver and front passenger's airbags. With front passenger's airbag deactivation. They offer occupants improved protection in the event of head-on impacts. | S | H |

Automatic Post-Collision Braking System. 1 Initiates braking after a collision, with the aim of preventing secondary collisions. | S | H |

Electronic Stabilisation Programme. Designed to prevent the vehicle from swerving in critical driving conditions by controlled and targeted intervention in the brake and engine management. This helps to maximise directional stability. | S | H |

Anti-lock braking system. Designed to prevent wheels from locking up and assist manoeuvrability of the vehicle under heavy braking. | S | H |

Traction control system (ASR). Aids smooth starts and acceleration by reducing wheel-spin. | S | H |

Electronic differential lock (EDL). Allows smooth starts on slippery or loose road surfaces. If one wheel starts to spin, EDL is designed to brake the wheel as necessary, directing power to the wheel with greater traction. |S|H|

Remote central locking with interior operation and two remote folding keys. Pressing the remote control opens all the doors or only the driver's door. Offers you extra convenience and safety. | S | H |

Electric child safety lock. The sliding doors can be locked separately from the cockpit via buttons. Standard on kombi crew van models. Not available for panel van models. |S|H|

1 Within the system's thresholds. Images shown are for illustrative purposes only. Vehicles shown are not UK specification

Standard Optional at extra cost | S | Transporter 6.1 Startline | H | Transporter 6.1 Highline

Finance options

Finance

4MOTION





















Volkswagen Commercial Vehicles may change RRPs at any time (this includes where there are government changes in regulation and/or legislation).

Image shown is for illustrative purposes only. Vehicle shown is not UK specification.

Assistance systems

Choose

Transporter 6.1 panel van and

Transporter 6.1 chassis cab and

Customised

upholstery

& connectivity

Technical information

options

little as **£1,045** +VAT.

servicing &

warranties



















# **Paint**

# Pearl effect paint finishes



1 Optional at extra cost. Images shown are for illustrative purposes only. Vehicles shown are not UK specification. Please note: Not all paint combinations can be ordered together and in some instances certain combinations may incur extra cost. Not all paint finishes may be available for every trimline. Please check details and availability with your Volkswagen Van Centre at the time of ordering.

Screen representations do not allow exact reproduction of paint colours.

Working with you

esign

Assistance systems

Choose your van Transporter 6.1 panel van and kombi van

Transporter 6.1 chassis cab and dropside

Customised

4MOTION

Optional equipmen

Business Pack Paint & upholstery

vvneeis

Infotainment & connectivity

Technical information

Price list

st Fin op

Finance options

Finance, Accessor insurance, servicing & warranties



















# Metallic paint finishes



Reflex Silver<sup>1,2</sup>



Indium Grey<sup>1,2</sup>



Starlight Blue<sup>1,2</sup>



Ravenna Blue<sup>1</sup>



Mojave Beige<sup>1</sup>



Copper Bronze<sup>1</sup>



Fortana Red<sup>1</sup>



Bay Leaf Green<sup>1</sup>

# Solid paint finishes



**Candy White** 



Ascot Grey<sup>2</sup>



Cherry Red<sup>2</sup>



Bright Orange<sup>2,3</sup>



**Pure Grey** 

# Individual paint

The Transporter 6.1 is also available in many other colours on request. Your authorised Volkswagen Van Centre will be happy to inform you about the wide range of individual paint options.

1 Optional at extra cost.

2 This paint is also available as an optional extra in conjunction with a high roof at an extra cost.

3 Bright Orange solid paint is only available on Startline models.

Images shown are for illustrative purposes only. Vehicles shown are not UK specification.

Please note: Not all paint combinations can be ordered together and in some instances certain combinations may incur extra cost. Not all paint finishes may be available for every trimline. Please check details and availability with your Volkswagen Van Centre at the time of ordering. Screen representations do not allow exact reproduction of paint colours.

Working with you

Design

Assistance systems

Choose your van Transporter 6.1 panel van and kombi van

Transporter 6.1 chassis cab and dropside

Customised

Optional

4MOTION

Business Paint & Pack

Wheels

Infotainment & connectivity

Technical information

Price list

Finance options

Finance, insurance, servicing & warranties
























# Seat upholstery

- 01 'Double Grid' cloth in Titanium Black | S |
- 02 'Bricks' cloth in Titanium Black | H |
- 03 'Robusta' durable cloth in Palladium¹ | S | H |
- 04 'Mesh' leatherette in Palladium | S | H |









1 Only available for the driver and front passenger seats. For kombi crew vans, 2nd row of seats will be supplied in 'Mesh' leatherette.

Please note: Not all upholstery combinations can be ordered together and in some instances certain combinations may incur extra cost.

Please check details and availability with your Volkswagen Van Centre at the time of ordering. Screen representations do not allow exact reproduction of upholstery colours.

Standard Optional at extra cost | S | Transporter 6.1 Startline | H | Transporter 6.1 Highline

Images shown are for illustrative purposes only. Vehicles shown are not UK specification.

Working with you

Assistance systems

Design

Choose your van Transporter 6.1 panel van and kombi van

Transporter 6.1 chassis cab and dropside

Customised

4MOTION

Business Pack

Optional

Wheels

Infotainment & connectivity

Technical in formation

Price list

Finance options

Finance, insurance, servicing & warranties



















# Wheels







'Clayton' alloy wheels 6%J x 16. In Silver. With 205/65 R16 tyres. | S | H |



'Devonport' alloy wheels¹
7J x 17. In Silver.
With 215/60 R17 tyres.
| H |

17 inch

1 Depending on the engine/gross vehicle weight combination.

Standard Optional at extra cost | S | Transporter 6.1 Startline | H | Transporter 6.1 Highline

Detailed information regarding tyre efficiency labelling and technical specifications on all potential tyre fitments can be found by visiting the Volkswagen Commercial Vehicles online car configurator at www.volkswagen-vans.co.uk/en/configurator.html

Working	Design	Assistance	Choose	Transporter 6.1	Transporter 6.1	Customised	4MOTION	Optional	Business	Paint &	Wheels	Infotainment	Technical	Price list	Finance	Finance,	Accessories
with you		systems	your van	panel van and	chassis cab and			equipment	Pack	upholstery		& connectivity	information		options	insurance,	
				kombi van	dropside											servicing &	
																warranties	



















# **Infotainment** & connectivity







- 01 Composition Colour DAB+ radio system. Fitted as standard, the Composition Colour DAB+ radio system features a 6.5 inch TFT touch-screen colour display, two USB (type-C) ports, Bluetooth®, SD card slot and four speakers delivering 20 watt output. It also features App-Connect, an integrated eSIM and mobile online services as part of We Connect<sup>1</sup> and We Connect Plus<sup>1,2</sup>. | S | H |
- 02 Discover Media DAB+ satellite navigation system. The optional Discover Media satellite navigation system features an 8 inch colour touch-screen with proximity sensor. The system also includes a 32GB media storage, natural voice control, free map updates via the internet and mobile online services with Volkswagen We Connect Plus<sup>1,2</sup>, wireless App-Connect<sup>3</sup> and integrated eSIM. |S|H|

1 To use We Connect services, you need to have a Volkswagen ID user account, and must log into We Connect with your username and password. In addition, a separate We Connect must be concluded online with Volkswagen AG. For We Connect Plus, you have 90 days from the handover of the vehicle to register the vehicle at www.portal.volkswagen-we.com, and use the services for the full duration of the agreed free period. 2 Free of charge for the first year when you order Composition Colour or Discover Media navigation systems. There is an extra charge in the event of renewal once the free period has expired. 3 Only in conjunction with compatible Apple CarPlay devices on the Discover Media navigation system.

Standard Optional at extra cost | S | Transporter 6.1 Startline | H | Transporter 6.1 Highline

Working with you Design

Assistance systems

Choose your van Transporter 6.1 panel van and

Transporter 6.1 chassis cab and dropside

Customised

4MOTION

Optional

Rusiness Pack

Paint & upholstery

Technical information Price list

Finance options

Finance. insurance, servicing &

warranties













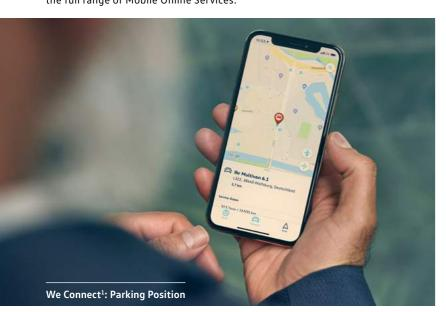


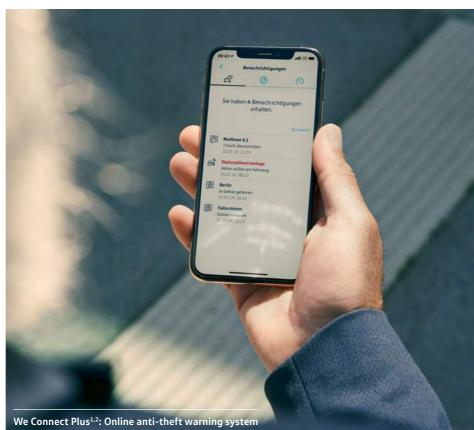




## We Connect<sup>1</sup> and We Connect Plus<sup>1,2</sup>

With Volkswagen We Connect1 driving a van will now be even more digital, closely integrated and comfortable. A wide range of services gives you quick access to the Transporter 6.1 - conveniently via your smartphone. The heart of the system is the We Connect¹ App. It connects your smartphone to the vehicle with an integrated eSIM card. The standard We Connect<sup>1</sup> package includes various vehicle reports, useful tools for service planning and a breakdown call. Also included: the parking position finder, which guides you directly to the vehicle. You can add many other services with the We Connect Plus<sup>1,2</sup> package. For example, using your smartphone, the online anti-theft warning system<sup>3</sup> immediately sends a message to the mobile phone in the event of burglary attempts, and thanks to online map updates, the map material is always up to date. To take advantage of these exclusive services, you can register today with the We Connect<sup>1</sup> Portal. Once your vehicle has been activated, you can access the full range of Mobile Online Services.









We Connect <sup>1</sup>	
Breakdown call	
Information call	
Parking Position	
Automatic Accident Notification	
Vehicle status	
Doors & Lights	
Vehicle Health Report	
Driving Data	
Service Scheduling	

We Connect Plus<sup>1,2</sup>

Speed Alert Horn & Turn Signals Online Route Calculation

Filling Stations Parking Spaces

Online Traffic Information<sup>5</sup> Online POI search Online Map Update Online Voice Control Media Streaming<sup>4</sup> Area Alert

Online anti-theft warning system<sup>3</sup>



1 To use We Connect services, you need a Volkswagen ID user account and must log in to We Connect with your user name and password. A separate We Connect Plus contract will also need to be made online with Volkswagen AG. For We Connect Plus you have 90 days after the handover of the vehicle to register the vehicle
on www.portal.volkswagen-we.com and can use services free during this time. 2 Free of charge for the first year when you order Composition Colour or Discover Media navigation system. There is an extra charge in the event of renewal once the free period has expired. 3 Only in combination with the anti theft alarm system. Standard on Highline models, optional on
Startline models. 4 Only available in conjunction with the Discover Media navigation system and Streaming & Internet package. Optional at extra cost. The scope of services of We Connect Plus may vary and can be used at a later date. 5 Only in conjunction with the Discover Media navigation systems. Optional at extra cost.

Images shown are for illustrative purposes only. Vehicles shown are not UK specification.

Working Customised Design Assistance Choose Transporter 6.1 4MOTION Optional Wheels Technical Price list Finance Accessories Transporter 6.1 Finance. with you systems your van panel van and chassis cab and Pack upholstery information options insurance, kombi van servicing & dropside warranties

Rusiness

Paint &



















# Engine & gearbox data

Engine specifications	2.0 TDI 90PS	2.0 TDI 110PS	2.0 TDI 150PS	2.0 TDI 204PS
Engine type	Diesel, transverse, water-cooled, in-line, variable turbine geometry turbocharger with intercooler	Diesel, transverse, water-cooled, in-line, variable turbine geometry turbocharger with intercooler	Diesel, transverse, water-cooled, in-line, variable turbine geometry turbocharger with intercooler	Diesel, transverse, water-cooled, in-line, bi-turbo with intercooler
Mixture preparation/injection method	Common-rail, direct injection	Common-rail, direct injection	Common-rail, direct injection	Common-rail, direct injection
EU exhaust emission standard	EU6D	EU6D	EU6D	EU6D
Number of cylinders	4	4	4	4
Cubic capacity	1,968cc	1,968cc	1,968cc	1,968cc
Output, PS at rpm	90 at 2,750-4,250	110 at 3,200-4,250	150 at 3,250-3,750	204 at 4,000
Torque, max. Nm at rpm	220 at 1,250 - 2,500	250 at 1,250-3,100	340 at 1,500-3,000	450 at 1,400-2,250
Fuel tank capacity	70 litre	70 litre	70 litre	70 litre
AdBlue® capacity	22 litre	22 litre	22 litre	22 litre
Diesel Particulate Filter [DPF]	•	•	•	•
5-speed manual gearbox	•	•	-	-
6-speed manual gearbox	-	-	•	-
7-speed dual clutch gearbox [DSG]	-	-	0	•
Front-wheel drive	•	•	•	•
4MOTION all-wheel drive	-	-	0	0
Alternator – Startline models	140 A	140 A	140 A	-
Alternator – Highline panel van models		180 A	180 A	180 A
Alternator – Highline kombi crew van models		250 A	250 A	250 A
Battery	70 Ah (420 A)	70 Ah (420 A)	70 Ah (420 A)	70 Ah (420 A)

• Standard O Available - Not available



Paint &



















# Panel van consumption, performance and emissions

	RDE2 Compliant	CO <sub>2</sub> emissions,g/km <sup>1</sup> , Max. CO <sub>2</sub> emissions,g/km <sup>1</sup> , Min.	Combined fuel consumption mpg <sup>1</sup> , Max. Combined fuel consumption mpg <sup>1</sup> , Min.	Combined fuel consumption (ltr/100 km) <sup>1</sup> , Max. Combined fuel consumption (ltr/100 km) <sup>1</sup> , Min.	Acceleration, secs 0 - 62 mph	Top speed, mph (where law permits)			RDE2 Compliant	CO <sub>2</sub> emissions, g/km <sup>1</sup> , Max. CO <sub>2</sub> emissions, g/km <sup>1</sup> , Min.	Combined fuel consumption mpg <sup>1</sup> , Max. Combined fuel consumption mpg <sup>1</sup> , Min.	Combined fuel consumption (ltr/100 km) <sup>1</sup> , Max. Combined fuel consumption (ltr/100 km) <sup>1</sup> , Min.	Acceleration, secs 0 - 62 mph	Top speed, mph (where law permits)
ine – Short wheelbase with low roof				-			High	line – Short wheelbase with low roof		-		-		
2.0 TDI 90PS 5-speed manual	Yes	199 - 183	37.2 - 40.4	7.6 - 7.0	17.5	94	T28	2.0 TDI 110PS 5-speed manual	Yes	204 - 185	36.2 - 39.8	7.8 - 7.1	14.3	102
2.0 TDI 90PS 5-speed manual	Yes	199 - 184	37.2 - 40.4	7.6 - 7.0	17.5	94		2.0 TDI 150PS 6-speed manual	Yes	202 - 185	36.2 - 40.4	7.8 - 7.0	11.1	113
2.0 TDI 110PS 5-speed manual	Yes	204 - 183	36.2 - 40.4	7.8 - 7.0	14.3	102		2.0 TDI 150PS 7-speed DSG	Yes	213 - 197	34.9 - 37.7	8.1 - 7.5	11.2	113
2.0 TDI 150PS 6-speed manual	Yes	202 - 183	36.7 - 40.4	7.7 - 7.0	11.1	113	T30	2.0 TDI 110PS 5-speed manual	Yes	204 - 187	36.2 - 39.8	7.8 - 7.1	14.3	102
2.0 TDI 90PS 5-speed manual	Yes	199 - 185	37.2 - 39.8	7.6 - 7.1	17.5	94		2.0 TDI 150PS 6-speed manual	Yes	202 - 186	36.2 - 39.8	7.8 - 7.1	11.1	113
2.0 TDI 110PS 5-speed manual	Yes	204 - 185	36.2 - 39.8	7.8 - 7.1	14.3	102		2.0 TDI 150PS 7-speed DSG	Yes	213 - 199	34.9 - 37.2	8.1 - 7.6	11.2	113
2.0 TDI 150PS 6-speed manual	Yes	202 - 185	36.7 - 40.4	7.7 - 7.0	11.1	113		2.0 BiTDI 204PS 7-speed DSG	Yes	208 - 195	35.8 - 37.7	7.9 - 7.5	8.9	126
2.0 TDI 150PS 7-speed DSG	Yes	213 - 197	34.9 - 37.7	8.1 - 7.5	11.2	113	T32	2.0 TDI 150PS 6-speed manual	Yes	202 - 188	36.2 - 39.2	7.8 - 7.2	11.1	113
2.0 TDI 110PS 5-speed manual	Yes	204 - 188	36.2 - 39.2	7.8 - 7.2	14.3	102		2.0 TDI 150PS 7-speed DSG	Yes	213 - 201	34.9 - 36.7	8.1 - 7.7	11.2	113
2.0 TDI 150PS 6-speed manual	Yes	202 - 187	36.7 - 39.8	7.7 - 7.1	11.1	113		2.0 TDI 150PS 4MOTION 6-speed manual	Yes	220 - 204	33.6 - 36.2	8.4 - 7.8	11.3	111
2.0 TDI 150PS 7-speed DSG	Yes	213 - 199	34.9 - 37.2	8.1 - 7.6	11.2	113		2.0 BiTDI 204PS 7-speed DSG	Yes	208 - 197	35.8 - 37.7	7.9 - 7.5	8.9	126
2.0 TDI 150PS 4MOTION 6-speed manual	Yes	220 - 203	33.6 - 36.7	8.4 - 7.7	11.3	111		2.0 BiTDI 204PS 4MOTION 7-speed DSG	Yes	226 - 217	32.8 - 34.0	8.6 - 8.3	9.1	123
	2.0 TDI 90PS 5-speed manual 2.0 TDI 110PS 5-speed manual 2.0 TDI 150PS 6-speed manual 2.0 TDI 90PS 5-speed manual 2.0 TDI 110PS 5-speed manual 2.0 TDI 150PS 6-speed manual 2.0 TDI 150PS 7-speed DSG 2.0 TDI 110PS 5-speed manual 2.0 TDI 150PS 6-speed manual 2.0 TDI 150PS 6-speed manual 2.0 TDI 150PS 6-speed manual	Ine - Short wheelbase with low roof	The color of the	The color with the last with low roof   The color with low roof   Th	tine - Short wheelbase with low roof  2.0 TDI 90PS 5-speed manual Yes 199 - 184 37.2 - 40.4 7.6 - 7.0 2.0 TDI 110PS 5-speed manual Yes 204 - 183 36.2 - 40.4 7.8 - 7.0 2.0 TDI 150PS 6-speed manual Yes 199 - 185 37.2 - 39.8 7.6 - 7.1 2.0 TDI 110PS 5-speed manual Yes 202 - 183 36.7 - 40.4 7.7 - 7.0 2.0 TDI 110PS 5-speed manual Yes 202 - 185 36.2 - 39.8 7.6 - 7.1 2.0 TDI 150PS 6-speed manual Yes 202 - 185 36.2 - 39.8 7.8 - 7.1 2.0 TDI 150PS 6-speed manual Yes 202 - 185 36.7 - 40.4 7.7 - 7.0 2.0 TDI 150PS 6-speed manual Yes 202 - 185 36.2 - 39.8 7.8 - 7.1 2.0 TDI 150PS 7-speed DSG Yes 213 - 197 34.9 - 37.7 8.1 - 7.5 2.0 TDI 110PS 5-speed manual Yes 204 - 188 36.2 - 39.2 7.8 - 7.2 2.0 TDI 150PS 6-speed manual Yes 204 - 188 36.2 - 39.2 7.8 - 7.2 2.0 TDI 150PS 6-speed manual Yes 202 - 187 36.7 - 39.8 7.7 - 7.1 2.0 TDI 150PS 7-speed DSG Yes 213 - 199 34.9 - 37.2 8.1 - 7.6	tine - Short wheelbase with low roof  2.0 TDI 90PS 5-speed manual Yes 199 - 183 37.2 - 40.4 7.6 - 7.0 17.5 2.0 TDI 110PS 5-speed manual Yes 204 - 183 36.2 - 40.4 7.8 - 7.0 14.3 2.0 TDI 150PS 6-speed manual Yes 199 - 185 37.2 - 39.8 7.6 - 7.1 17.5 2.0 TDI 110PS 5-speed manual Yes 202 - 183 36.7 - 40.4 7.7 - 7.0 11.1 2.0 TDI 150PS 6-speed manual Yes 204 - 185 36.2 - 39.8 7.8 - 7.1 14.3 2.0 TDI 150PS 6-speed manual Yes 204 - 185 36.2 - 39.8 7.8 - 7.1 14.3 2.0 TDI 150PS 6-speed manual Yes 204 - 185 36.2 - 39.8 7.8 - 7.1 14.3 2.0 TDI 150PS 7-speed manual Yes 204 - 185 36.2 - 39.8 7.8 - 7.1 14.3 2.0 TDI 150PS 6-speed manual Yes 204 - 185 36.2 - 39.8 7.8 - 7.1 14.3 2.0 TDI 150PS 6-speed manual Yes 204 - 185 36.2 - 39.8 7.8 - 7.1 14.3 2.0 TDI 150PS 7-speed manual Yes 204 - 185 36.2 - 39.8 7.8 - 7.1 14.3 2.0 TDI 150PS 6-speed manual Yes 204 - 186 36.2 - 39.2 7.8 - 7.2 14.3 2.0 TDI 150PS 6-speed manual Yes 204 - 188 36.2 - 39.2 7.8 - 7.2 14.3 2.0 TDI 150PS 6-speed manual Yes 204 - 188 36.7 - 39.8 7.7 - 7.1 11.1 2.0 TDI 150PS 7-speed DSG Yes 213 - 199 34.9 - 37.2 8.1 - 7.6 11.2	The short wheelbase with low roof   Signature   Signature   Short wheelbase with low roof   Signature   Signature	High   Short wheelbase with low roof   2.0 TDI 90PS 5-speed manual   Yes   204 - 183   36.2 - 40.4   7.6 - 7.0   17.5   94   2.0 TDI 150PS 6-speed manual   Yes   204 - 185   36.2 - 39.8   7.6 - 7.1   11.1   113   2.0 TDI 150PS 6-speed manual   Yes   204 - 185   36.2 - 39.8   7.8 - 7.1   14.3   102   2.0 TDI 150PS 7-speed manual   Yes   204 - 185   36.2 - 39.8   7.8 - 7.1   14.3   102   2.0 TDI 150PS 5-speed manual   Yes   202 - 185   36.7 - 40.4   7.7 - 7.0   11.1   113   2.0 TDI 150PS 6-speed manual   Yes   202 - 185   36.7 - 40.4   7.7 - 7.0   11.1   113   2.0 TDI 150PS 6-speed manual   Yes   202 - 185   36.7 - 40.4   7.7 - 7.0   11.1   113   2.0 TDI 150PS 6-speed manual   Yes   202 - 185   36.2 - 39.8   7.8 - 7.1   14.3   102   2.0 TDI 150PS 6-speed manual   Yes   202 - 185   36.7 - 40.4   7.7 - 7.0   11.1   113   2.0 TDI 150PS 6-speed manual   Yes   202 - 185   36.7 - 40.4   7.7 - 7.0   11.1   113   2.0 TDI 150PS 6-speed manual   Yes   202 - 185   36.7 - 40.4   7.7 - 7.0   11.1   113   2.0 TDI 150PS 6-speed manual   Yes   202 - 185   36.7 - 39.8   7.8 - 7.1   14.3   102   2.0 TDI 150PS 6-speed manual   Yes   202 - 187   36.7 - 39.8   7.7 - 7.1   11.1   113   2.0 TDI 150PS 6-speed manual   Yes   202 - 187   36.7 - 39.8   7.7 - 7.1   11.1   113   2.0 TDI 150PS 6-speed manual   Yes   202 - 187   36.7 - 39.8   7.7 - 7.1   11.1   113   2.0 TDI 150PS 7-speed DSG   Yes   213 - 199   34.9 - 37.2   8.1 - 7.6   11.2   113   2.0 TDI 150PS 7-speed DSG   Yes   213 - 199   34.9 - 37.2   8.1 - 7.6   11.2   113   2.0 TDI 150PS 7-speed DSG   Yes   213 - 199   34.9 - 37.2   8.1 - 7.6   11.2   113   2.0 TDI 150PS 7-speed DSG   Yes   213 - 199   34.9 - 37.2   8.1 - 7.6   11.2   113   2.0 TDI 150PS 7-speed DSG   Yes   213 - 199   34.9 - 37.2   8.1 - 7.6   11.2   113   2.0 TDI 150PS 7-speed DSG   Yes   213 - 199   34.9 - 37.2   8.1 - 7.6   11.2   113   2.0 TDI 150PS 7-speed DSG   Yes   213 - 199   34.9 - 37.2   8.1 - 7.6   11.2   113   2.0 TDI 150PS 7-speed DSG   Yes   213 - 199   34.9 - 37.2   34.9 - 37.2   34.9 - 7.6   11.2	The continue of the continue	The First   The	The color of the	## 1	## 1	Fig.   Fig.

Working with you	Design	Assistance systems	Choose your van		Transporter 6.1 chassis cab and	4MOTION	Optional equipment	Business Pack	Paint & upholstery	Wheels	Infotainment & connectivity	Price list	Finance options	Finance, insurance,	Accessories
				kombi van	dropside									servicing & warranties	

<sup>1</sup> Figures shown are for comparability purposes; only compare fuel consumption and CO<sub>2</sub> figures with other vehicles tested to the same technical procedures. These figures may not reflect real life driving results, which will depend upon a number of factors including the accessories fitted (post-registration), variations in weather, driving styles and vehicle load. Data correct at 1.7.2021. Figures quoted are for a range of configurations (including non-UK) and are subject to change due to ongoing approvals/changes. Please consult your authorised Volkswagen Van Centre for further information.



















# Panel van consumption, performance and emissions (continued)

Start	ine – Long wheelbase with low roof	RDE2 Compliant	CO <sub>2</sub> emissions,g/km <sup>1</sup> , Max. CO <sub>2</sub> emissions,g/km <sup>1</sup> , Min.	Combined fuel consumption mpg <sup>1</sup> , Max. Combined fuel consumption mpg <sup>1</sup> , Min.	Combined fuel consumption (ltr/100 km) <sup>1</sup> , Max.  Combined fuel consumption (ltr/100 km) <sup>1</sup> , Min.	Acceleration, secs 0 - 62 mph	Top speed, mph (where law permits)		line – Long wheelbase with low roof	RDE2 Compliant	CO <sub>2</sub> emissions,g/km <sup>1</sup> , Max. CO <sub>2</sub> emissions,g/km <sup>1</sup> , Min.	Combined fuel consumption mpg¹, Max.  Combined fuel consumption mpg¹, Min.	Combined fuel consumption (ltr/100 km) <sup>1</sup> , Max. Combined fuel consumption (ltr/100 km) <sup>1</sup> , Min.	Acceleration, secs 0 - 62 mph	Top speed, mph (where law permits)
T28	2.0 TDI 90PS 5-speed manual	Yes	204 - 185	36.2 - 39.8	7.8 - 7.1	17.5	94	T28	2.0 TDI 150PS 6-speed manual	Yes	211 - 186	34.9 - 39.8	8.1 - 7.1	11.1	113
	2.0 TDI 110PS 5-speed manual	Yes	213 - 185	34.9 - 39.8	8.1 - 7.1	14.3	102		2.0 TDI 150PS 7-speed DSG	Yes	223 - 199	33.2 - 37.2	8.5 - 7.6	11.2	113
T30	2.0 TDI 90PS 5-speed manual	Yes	204 - 186	36.2 - 39.8	7.8 - 7.1	17.5	94	T30	2.0 TDI 110PS 5-speed manual	Yes	213 - 188	34.9 - 39.2	8.1 - 7.2	14.3	102
	2.0 TDI 110PS 5-speed manual	Yes	213 - 187	34.9 - 39.8	8.1 - 7.1	14.3	102		2.0 TDI 150PS 6-speed manual	Yes	211 - 188	34.9 - 39.2	8.1 - 7.2	11.1	113
	2.0 TDI 150PS 6-speed manual	Yes	211 - 186	34.9 - 39.8	8.1 - 7.1	11.1	113		2.0 TDI 150PS 7-speed DSG	Yes	223 - 200	33.2 - 37.2	8.5 - 7.6	11.2	113
	2.0 TDI 150PS 7-speed DSG	Yes	223 - 199	33.2 - 37.2	8.5 - 7.6	11.2	113		2.0 BiTDI 204PS 7-speed DSG	Yes	217 - 197	34.0 - 37.7	8.3 - 7.5	8.9	126
T32	2.0 TDI 110PS 5-speed manual	Yes	213 - 189	34.9 - 39.2	8.1 - 7.2	14.3	102	T32	2.0 TDI 150PS 6-speed manual	Yes	211 - 190	34.9 - 39.2	8.1 - 7.2	11.1	113
	2.0 TDI 150PS 6-speed manual	Yes	211 - 189	34.9 - 39.2	8.1 - 7.2	11.1	113		2.0 TDI 150PS 7-speed DSG	Yes	223 - 202	33.2 - 36.7	8.5 - 7.7	11.2	113
	2.0 TDI 150PS 7-speed DSG	Yes	223 - 201	33.2 - 36.7	8.5 - 7.7	11.2	113		2.0 TDI 150PS 4MOTION 6-speed manual	Yes	228 - 206	32.5 - 35.8	8.7 - 7.9	11.3	111
	2.0 TDI 150PS 4MOTION 6-speed manual	Yes	228 - 204	32.5 - 36.2	8.7 - 7.8	11.3	111		2.0 BiTDI 204PS 7-speed DSG	Yes	217 - 199	34.0 - 37.2	8.3 - 7.6	8.9	126
									2.0 BiTDI 204PS 4MOTION 7-speed DSG	Yes	236 - 218	31.4 - 34.0	9.0 - 8.3	9.1	123

Working with you	Design	Assistance systems		Transporter 6.1 chassis cab and	4MOTION	Optional equipment	Business Pack	Paint & upholstery	Wheels	Infotainment & connectivity	Technical information	Finance options	Finance, insurance,	Accessories
			kombi van	dropside									servicing &	
													warranties	

<sup>1</sup> Figures shown are for comparability purposes; only compare fuel consumption and CO<sub>2</sub> figures with other vehicles tested to the same technical procedures. These figures may not reflect real life driving results, which will depend upon a number of factors including the accessories fitted (post-registration), variations in weather, driving styles and vehicle load. Data correct at 1.7.2021. Figures quoted are for a range of configurations (including non-UK) and are subject to change due to ongoing approvals/changes. Please consult your authorised Volkswagen Van Centre for further information.



















# Kombi crew van consumption, performance and emissions

Start	line – Short wheelbase with low roof	RDE2 Compliant	CO <sub>2</sub> emissions,g/km¹, Max. CO <sub>2</sub> emissions,g/km¹, Min.	Combined fuel consumption mpg <sup>1</sup> , Max. Combined fuel consumption mpg <sup>1</sup> , Min.	Combined fuel consumption (ltr/100 km)¹, Max. Combined fuel consumption (ltr/100 km)¹, Min.	Acceleration, secs 0 - 62 mph	Top speed, mph (where law permits)	 Highl	line – Short wheelbase with low roof	RDE2 Compliant	CO <sub>2</sub> emissions,g/km³, Max. CO <sub>2</sub> emissions,g/km³, Min.	Combined fuel consumption mpg <sup>1</sup> , Max. Combined fuel consumption mpg <sup>1</sup> , Min.	Combined fuel consumption (ltr/100 km)¹, Max. Combined fuel consumption (ltr/100 km)¹, Min.	Acceleration, secs 0 - 62 mph	Top speed, mph (where law permits)
T30	2.0 TDI 110PS 5-speed manual	Yes	202 - 187	36.7 - 39.8	7.7 - 7.1	14.3	102	T30	2.0 TDI 110PS 5-speed manual	Yes	202 - 189	36.7 - 39.2	7.7 - 7.2	14.3	102
	2.0 TDI 150PS 6-speed manual	Yes	204 - 187	36.2 - 39.8	7.8 - 7.1	11.1	113		2.0 TDI 150PS 6-speed manual	Yes	204 - 188	36.2 - 39.2	7.8 - 7.2	11.1	113
T32	2.0 TDI 150PS 6-speed manual	Yes	204 - 188	36.2 - 39.2	7.8 - 7.2	11.1	113		2.0 TDI 150PS 7-speed DSG	Yes	214 - 201	34.4 - 36.7	8.2 - 7.7	11.2	113
	2.0 TDI 150PS 7-speed DSG	Yes	214 - 201	34.4 - 36.7	8.2 - 7.7	11.2	113		2.0 BiTDI 204PS 7-speed DSG	Yes	213 - 197	34.9 - 37.7	8.1 - 7.5	8.9	126
	2.0 TDI 150PS 4MOTION 6-speed manual	Yes	219 - 204	34.0 - 36.2	8.3 - 7.8	11.3	111		2.0 BiTDI 204PS 4MOTION 7-speed DSG	Yes	225 - 217	32.8 - 34.0	8.6 - 8.3	9.1	123
								T32	2.0 TDI 110PS 5-speed manual	Yes	202 - 191	36.7 - 38.7	7.7 - 7.3	14.3	102
Start	line – Long wheelbase with low roof								2.0 TDI 150PS 6-speed manual	Yes	204 - 190	36.2 - 39.2	7.8 - 7.2	11.1	113
T32	2.0 TDI 110PS 5-speed manual	Yes	214 - 191	34.4 - 38.7	8.2 - 7.3	14.3	102		2.0 TDI 150PS 7-speed DSG	Yes	214 - 202	34.4 - 36.7	8.2 - 7.7	11.2	113
	2.0 TDI 150PS 6-speed manual	Yes	217 - 190	34.0 - 39.2	8.3 - 7.2	11.1	113		2.0 TDI 150PS 4MOTION 6-speed manual	Yes	219 - 206	34.0 - 35.8	8.3 - 7.9	11.3	111
	2.0 TDI 150PS 7-speed DSG	Yes	226 - 202	32.8 - 36.7	8.6 - 7.7	11.2	113		2.0 BiTDI 204PS 7-speed DSG	Yes	213 - 198	34.9 - 37.2	8.1 - 7.6	8.9	126
	2.0 TDI 150PS 4MOTION 6-speed manual	Yes	230 - 207	32.1 - 35.8	8.8 - 7.9	11.3	111		2.0 BiTDI 204PS 4MOTION 7-speed DSG	Yes	225 - 218	32.8 - 34.0	8.6 - 8.3	9.1	123

Working with you	Design	Assistance systems		Transporter 6.1 chassis cab and	4MOTION	Optional equipment	Business Pack	Paint & upholstery	Wheels	Infotainment & connectivity	Technical information	Finance options	Finance, insurance,	Accessories
			kombi van	dropside							• • • • • •		servicing & warranties	

<sup>1</sup> Figures shown are for comparability purposes; only compare fuel consumption and CO<sub>2</sub> figures with other vehicles tested to the same technical procedures. These figures may not reflect real life driving results, which will depend upon a number of factors including the accessories fitted (post-registration), variations in weather, driving styles and vehicle load. Data correct at 1.7.2021. Figures quoted are for a range of configurations (including non-UK) and are subject to change due to ongoing approvals/changes. Please consult your authorised Volkswagen Van Centre for further information.



















# Kombi crew van

# consumption, performance and emissions

		RDE2 Compliant	CO <sub>2</sub> emissions, g/km <sup>1</sup> , Max.	Combined fuel consumption mpg <sup>1</sup> , Max. Combined fuel consumption mpg <sup>1</sup> , Min.	Combined fuel consumptic (ltr/100 km) <sup>1</sup> , Max. Combined fuel consumptic (ltr/100 km) <sup>1</sup> , Min.	Acceleration, secs 0 - 62 mph	Top speed, mph (where law permits)
Highl	line – Long wheelbase with low roof						
T32	2.0 TDI 150PS 6-speed manual	Yes	217 - 192	34.0 - 38.7	8.3 - 7.3	11.1	113
	2.0 TDI 150PS 7-speed DSG	Yes	226 - 204	32.8 - 36.2	8.6 - 7.8	11.2	113
	2.0 TDI 150PS 4MOTION 6-speed manual	Yes	230 - 209	32.1 - 35.3	8.8 - 8.0	11.3	111
	2.0 BiTDI 204PS 7-speed DSG	Yes	227 - 201	32.5 - 36.7	8.7 - 7.7	8.9	126
	2.0 BiTDI 204PS 4MOTION 7-speed DSG	Yes	239 - 220	34.9 - 33.6	8.1 - 8.4	9.1	123

# **Chassis cab and Dropside**

# consumption, performance and emissions

		   RDE2 Compliant	CO <sub>2</sub> emissions,g/km <sup>1</sup> , Max. CO <sub>2</sub> emissions,g/km <sup>1</sup> , Min.	Combined fuel consumption mpg¹, Max. Combined fuel consumption mpg¹, Min.	Combined fuel consumptic (ltr/100 km)¹, Max. Combined fuel consumptic (ltr/100 km)¹, Min.	Acceleration, secs 0 - 62 mph	Top speed, mph (where law permits)
Drop	side – Long wheelbase, single cab						
T30	2.0 TDI 110PS 5-speed manual	Yes	231 - 220	31.0 - 33.6	9.1 - 8.4	14.4	91
	2.0 TDI 150PS 7-speed DSG	Yes	247 - 236	29.4 - 31.4	9.6 - 9.0	11.6	101
Chas	sis cab – Long wheelbase, single cab						
T32	2.0 TDI 150PS 6-speed manual	Yes	227 - 223	30.7 - 33.2	9.2 - 8.5	11.5	102
	2.0 TDI 150PS 7-speed DSG	Yes	238 - 234	29.4 - 31.7	9.6 - 8.9	11.6	101
	- '						101

Working with you	Design	Assistance systems	Choose your van		Transporter 6.1 chassis cab and	4MOTION	Optional equipment	Business Pack	Paint & upholstery	Wheels	Infotainment & connectivity		Finance options	Finance, insurance,	Accessories
				kombi van	dropside							• • • • •		servicing & warranties	

<sup>1</sup> Figures shown are for comparability purposes; only compare fuel consumption and CO<sub>2</sub> figures with other vehicles tested to the same technical procedures. These figures may not reflect real life driving results, which will depend upon a number of factors including the accessories fitted (post-registration), variations in weather, driving styles and vehicle load. Data correct at 1.7.2021. Figures quoted are for a range of configurations (including non-UK) and are subject to change due to ongoing approvals/changes. Please consult your authorised Volkswagen Van Centre for further information.



















### Panel van weights

Engine/tr	ansmission	Gross vehicle weight¹, kg	Axle load limit, front/rear, kg	Trailer weight braked 12%/unbraked, kg	Gross train weight, kg	Unladen weight², kg	Payload³, kg	Unladen weight², kg  Highline	Payload³, kg Highline
Short whe	eelbase					Startline	Startline		
T26	2.0 TDI 90PS 5-speed manual	2,600	1,500 / 1,400	2,200 / 750	4,800	1,912	688		_
Г28	2.0 TDI 90PS 5-speed manual	2,800	1,550 / 1,550	2,200 / 750	4,800	1,912	888	_	_
	2.0 TDI 110PS 5-speed manual	2,800	1,550 / 1,550	2,200 / 750	4,900	1,912	888	1,939	861
	2.0 TDI 150PS 6-speed manual	2,800	1,600 / 1,550	2,500 / 750	5,200	1,942	858	1,969	831
	2.0 TDI 150PS 7-speed DSG	2,800	1,600 / 1,550	2,500 / 750	5,300		_	1,989	811
T30	2.0 TDI 90PS 5-speed manual	3,000	1,550 / 1,625	2,200 / 750	4,800	1,912	1,088		-
	2.0 TDI 110PS 5-speed manual	3,000	1,550 / 1,625	2,200 / 750	4,900	1,912	1,088	1,939	1,061
	2.0 TDI 150PS 6-speed manual	3,000	1,600 / 1,625	2,500 / 750	5,200	1,942	1,058	1,969	1,031
	2.0 TDI 150PS 7-speed DSG	3,000	1,600 / 1,625	2,500 / 750	5,300	1,962	1,038	1,989	1,011
	2.0 BiTDI 204PS 7-speed DSG	3,000	1,600 / 1,625	2,500 / 750	5,300		-	2,029	971
Г32	2.0 TDI 110PS 5-speed manual	3,200	1,710 / 1,720	2,200 / 750	4,900	1,922	1,278	-	-
	2.0 TDI 150PS 6-speed manual	3,200	1,710 / 1,720	2,500 / 750	5,200	1,952	1,248	1,982	1,218
	2.0 TDI 150PS 7-speed DSG	3,200	1,710 / 1,720	2,500 / 750	5,300	1,972	1,228	2,013	1,187
	2.0 TDI 150PS 4MOTION 6-speed manual	3,200	1,710 / 1,720	2,500 / 750	5,300	2,074	1,126	2,104	1,096
	2.0 BiTDI 204PS 7-speed DSG	3,200	1,710 / 1,720	2,500 / 750	5,300		_	2,035	1,165
	2.0 BiTDI 204PS 4MOTION 7-speed DSG	3,200	1,710 / 1,720	2,500 / 750	5,300		_	2,145	1,055

2 Unladen weight includes approximately 90% fuel load and 75kg for driver.

<sup>3</sup> Payload = gross vehicle weight minus unladen weight. Quoted weights are for vehicles with standard specification. Unladen weight and payload may be influenced by trimline, factory options and Van Centre fitted accessories. Roof load limit: 100kg (with two roof carriers) or 150kg (with at least four roof carriers) for normal roof only. Trailer nose weight: 100kg.



<sup>1</sup> These vehicles are WLTP (Worldwide Harmonised Light-Duty Vehicles Test Procedure) type approved vehicles. Other factors including Gross Vehicle Weight, trimline, extra equipment, options and accessories (wheels, tyres, etc.) may change vehicle parameters such as the weight, rolling resistance of the tyres and the aerodynamics and thus influence the fuel consumption, CO<sub>2</sub> emissions and driving performance values.



















## Panel van weights (continued)

Engine/tr	ansmission	Gross vehicle weight¹, kg	Axle load limit, front/rear, kg	Trailer weight braked 12%/unbraked, kg	Gross train weight, kg	Unladen weight², kg	Payload³, kg	Unladen weight², kg  Highline	Payload³, kg
Long whe	elbase					Startline	Startline		Highline
T28	2.0 TDI 90PS 5-speed manual	2,800	1,550 / 1,550	2,200 / 750	4,800	1,976	824		-
	2.0 TDI 110PS 5-speed manual	2,800	1,550 / 1,550	2,200 / 750	4,900	1,976	824		-
	2.0 TDI 150PS 6-speed manual	2,800	1,600 / 1,550	2,500 / 750	5,200	_	_	2,033	767
	2.0 TDI 150PS 7-speed DSG	2,800	1,600 / 1,550	2,500 / 750	5,300		_	2,053	747
Γ30	2.0 TDI 90PS 5-speed manual	3,000	1,550 / 1,625	2,200 / 750	4,800	1,976	1,024		-
	2.0 TDI 110PS 5-speed manual	3,000	1,550 / 1,625	2,200 / 750	4,900	1,976	1,024	2,003	997
	2.0 TDI 150PS 6-speed manual	3,000	1,600 / 1,625	2,500 / 750	5,200	2,006	994	2,033	967
	2.0 TDI 150PS 7-speed DSG	3,000	1,600 / 1,625	2,500 / 750	5,300	2,026	974	2,053	947
	2.0 BiTDI 204PS 7-speed DSG	3,000	1,600 / 1,625	2,500 / 750	5,300		_	2,093	907
32	2.0 TDI 110PS 5-speed manual	3,200	1,710 / 1,720	2,200 / 750	4,900	1,985	1,215		-
	2.0 TDI 150PS 6-speed manual	3,200	1,710 / 1,720	2,500 / 750	5,200	2,015	1,185	2,046	1,154
	2.0 TDI 150PS 7-speed DSG	3,200	1,710 / 1,720	2,500 / 750	5,300	2,035	1,165	2,077	1,123
	2.0 TDI 150PS 4MOTION 6-speed manual	3,200	1,710 / 1,720	2,500 / 750	5,300	2,137	1,063	2,168	1,032
	2.0 BiTDI 204PS 7-speed DSG	3,200	1,710 / 1,720	2,500 / 750	5,300	_		2,099	1,101
	2.0 BiTDI 204PS 4MOTION 7-speed DSG	3,200	1,710 / 1,720	2,500 / 750	5,300	_	_	2,209	991

 $2\,$  Unladen weight includes approximately 90% fuel load and 75kg for driver.

<sup>3</sup> Payload = gross vehicle weight minus unladen weight. Quoted weights are for vehicles with standard specification. Unladen weight and payload may be influenced by trimline, factory options and Van Centre fitted accessories. Roof load limit: 100kg (with two roof carriers) or 150kg (with at least four roof carriers) for normal roof only. Trailer nose weight: 100kg.

Working with you	Design	Assistance systems	Choose your van	Transporter 6.1 chassis cab and dropside	4MOTION	Optional equipment	Business Pack	Paint & upholstery	Wheels	Infotainment & connectivity	Technical information	Finance options	Finance, insurance, servicing & warranties	Accessories
													Wallalities	

<sup>1</sup> These vehicles are WLTP (Worldwide Harmonised Light-Duty Vehicles Test Procedure) type approved vehicles. Other factors including Gross Vehicle Weight, trimline, extra equipment, options and accessories (wheels, tyres, etc.) may change vehicle parameters such as the weight, rolling resistance of the tyres and the aerodynamics and thus influence the fuel consumption, CO<sub>2</sub> emissions and driving performance values.



















## Kombi crew van weights

ansmission	Gross vehicle weight¹, kg	Axle load limit, front/rear, kg	Trailer weight braked 12%/unbraked, kg	Gross train weight, kg	Unladen weight²,	Payload³, kg	Unladen weight²,	Payload³, kg
relbase					Startline	Startline	Highline	Highline
2.0 TDI 110PS 5-speed manual	3,000	1,550 / 1,600	2,200 / 750	4,900	2,000	1,000	2,028	972
2.0 TDI 150PS 6-speed manual	3,000	1,610 / 1,600	2,500 / 750	5,200	2,034	966	2,058	942
2.0 TDI 150PS 7-speed DSG	3,000	1,610 / 1,600	2,500 / 750	5,300	-	-	2,078	922
2.0 BiTDI 204PS 7-speed DSG	3,080	1,610 / 1,600	2,500 / 750	5,300	-	-	2,118	962
2.0 BiTDI 204PS 4MOTION 7-speed DSG	3,080	1,610 / 1,600	2,500 / 750	5,300	-	-	2,228	852
2.0 TDI 110PS 5-speed manual	3,200	1,710 / 1,720	2,500 / 750	4,900	-	-	2,052	1,148
2.0 TDI 150PS 6-speed manual	3,200	1,710 / 1,720	2,500 / 750	5,200	2,044	1,156	2,082	1,118
2.0 TDI 150PS 7-speed DSG	3,200	1,710 / 1,720	2,500 / 750	5,300	2,064	1,136	2,102	1,098
2.0 TDI 150PS 4MOTION 6-speed manual	3,200	1,710 / 1,720	2,500 / 750	5,300	2,166	1,034	2,204	996
2.0 BiTDI 204PS 7-speed DSG	3,200	1,710 / 1,720	2,500 / 750	5,300	-	-	2,124	1,076
2.0 BiTDI 204PS 4MOTION 7-speed DSG	3,200	1,710 / 1,720	2,500 / 750	5,300		-	2,234	966
elbase					Startline	Startline	Highline	Highline
2.0 TDI 110PS 5-speed manual	3,200	1,710 / 1,720	2,200 / 750	4,900	2,086	1,114		-
2.0 TDI 150PS 6-speed manual	3,200	1,710 / 1,720	2,500 / 750	5,200	2,116	1,084	2,155	1,045
2.0 TDI 150PS 7-speed DSG	3,200	1,710 / 1,720	2,500 / 750	5,300	2,136	1,064	2,175	1,025
2.0 TDI 150PS 4MOTION 6-speed manual	3,200	1,710 / 1,720	2,500 / 750	5,300	2,238	962	2,277	923
2.0 BiTDI 204PS 7-speed DSG	3,200	1,710 / 1,720	2,500 / 750	5,300		_	2,197	1,003
2.0 BiTDI 204PS 4MOTION 7-speed DSG	3,200	1,710 / 1,720	2,500 / 750	5,300	-	-	2,307	893
	2.0 TDI 150PS 6-speed manual 2.0 TDI 150PS 7-speed DSG 2.0 BiTDI 204PS 4MOTION 7-speed DSG 2.0 TDI 110PS 5-speed manual 2.0 TDI 150PS 6-speed manual 2.0 TDI 150PS 4MOTION 6-speed manual 2.0 TDI 150PS 4MOTION 6-speed manual 2.0 BiTDI 204PS 7-speed DSG 2.0 BiTDI 204PS 4MOTION 7-speed DSG 2.0 TDI 150PS 6-speed manual 2.0 TDI 150PS 7-speed DSG 2.0 TDI 150PS 7-speed DSG	### Peelbase    2.0 TDI 110PS 5-speed manual   3,000	### Pront/rear, kg  #### ### Pront/rear, kg  #### Pront/rear, kg  #### Pront/rear, kg  #### Pront/rear, kg  ##### Pront/rear, kg  ###### Pront/rear, kg  ######## Pront/rear, kg  ###################################	Pelbase   Pelb	Axle load limit, front/rear, kg   Draked   12%/unbraked, kg   Gross train weight, kg	Ayel   Data   Data	Architecture   Arch	Note   Part   Payload   Payload

2 Unladen weight includes approximately 90% fuel load and 75kg for driver.

<sup>3</sup> Payload = gross vehicle weight minus unladen weight. Quoted weights are for vehicles with standard specification. Unladen weight and payload may be influenced by trimline, factory options and Van Centre fitted accessories. Roof load limit: 100kg (with two roof carriers) or 150kg (with at least four roof carriers) for normal roof only. Trailer nose weight: 100kg.



<sup>1</sup> These vehicles are WLTP (Worldwide Harmonised Light-Duty Vehicles Test Procedure) type approved vehicles. Other factors including Gross Vehicle Weight, trimline, extra equipment, options and accessories (wheels, tyres, etc.) may change vehicle parameters such as the weight, rolling resistance of the tyres and the aerodynamics and thus influence the fuel consumption, CO<sub>2</sub> emissions and driving performance values.



















## **Chassis cab and Dropside** weights

ansmission	Gross vehicle weight¹, kg	Axle load limit, front/rear, kg	Trailer weight braked 12%/unbraked, kg	Gross train weight, kg	Unladen weight², kg	Payload³, kg
e – Long wheelbase, single cab						
2.0 TDI 110PS 5-speed manual	3,000	1,550 / 1,680	2,200 / 750	4,900	1,838	1,162
2.0 TDI 150PS 7-speed DSG	3,000	1,600 / 1,680	2,500 / 750	5,300	1,888	1,112
ab – Long wheelbase, single cab						
2.0 TDI 150PS 6-speed manual	3,200	1,710 / 1,720	2,500 / 750	5,200	1,709	1,491
2.0 TDI 150PS 7-speed DSG	3,200	1,710 / 1,720	2,500 / 750	5,300	1,729	1,471
	2.0 TDI 110PS 5-speed manual 2.0 TDI 150PS 7-speed DSG  2ab - Long wheelbase, single cab 2.0 TDI 150PS 6-speed manual	2.0 TDI 110PS 5-speed manual 3,000 2.0 TDI 150PS 7-speed DSG 3,000  2ab - Long wheelbase, single cab 2.0 TDI 150PS 6-speed manual 3,200	2.0 TDI 150PS 6-speed manual   3,000   1,710 / 1,720   1,710	2.0 TDI 150PS 6-speed manual   3,200   1,710 / 1,720   2,500 / 750   2,500 / 750   2,500 / 750   2,0 TDI 150PS 6-speed manual   3,200   1,710 / 1,720   2,500 / 750   2,500 / 750   2,0 TDI 150PS 6-speed manual   3,200   1,710 / 1,720   2,500 / 750   2,5	## Long wheelbase, single cab    2.0 TDI 110PS 5-speed manual   3,000   1,550 / 1,680   2,200 / 750   4,900     2.0 TDI 150PS 7-speed DSG   3,000   1,600 / 1,680   2,500 / 750   5,300     2.0 TDI 150PS 6-speed manual   3,200   1,710 / 1,720   2,500 / 750   5,200	Comparison   Com

 $2\,$  Unladen weight includes approximately 90% fuel load and 75kg for driver.

<sup>3</sup> Payload = gross vehicle weight minus unladen weight. Quoted weights are for vehicles with standard specification. Unladen weight and payload may be influenced by trimline, factory options and Van Centre fitted accessories. Roof load limit: 100kg (with two roof carriers) or 150kg (with at least four roof carriers) for normal roof only. Trailer nose weight: 100kg.

Working with you	Design	Assistance systems	Transporter 6.1 panel van and kombi van		4MOTION	Optional equipment	Business Pack	Paint & upholstery	Wheels	Infotainment & connectivity	Technical information	Price list	Finance options	Finance, insurance, servicing &	Accessories
														warranties	

<sup>1</sup> These vehicles are WLTP (Worldwide Harmonised Light-Duty Vehicles Test Procedure) type approved vehicles. Other factors including Gross Vehicle Weight, trimline, extra equipment, options and accessories (wheels, tyres, etc.) may change vehicle parameters such as the weight, rolling resistance of the tyres and the aerodynamics and thus influence the fuel consumption, CO<sub>2</sub> emissions and driving performance values.















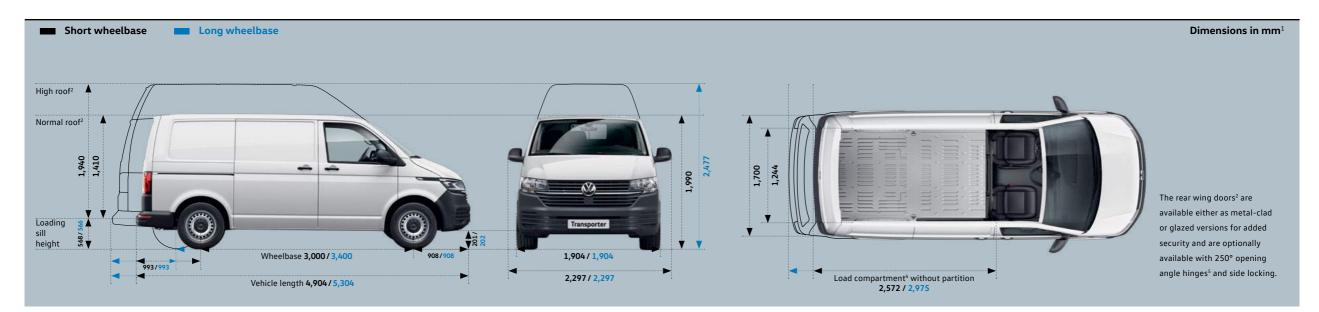




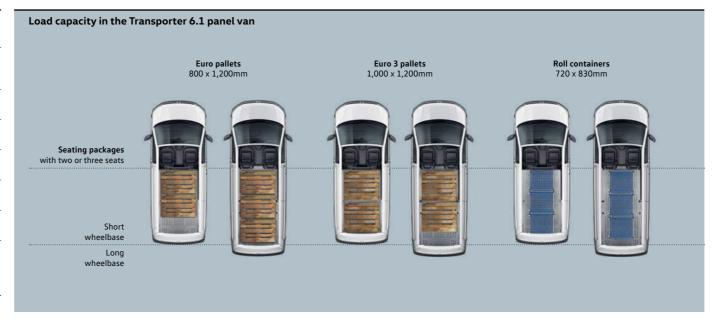
### Panel van dimensions

### Transporter 6.1 panel van

### technical data



Dimensions	Normal roof Short/long wheelbase	<b>High roof</b> Long wheelbase
Load compartment		
Area in m² (square metre)	4.3 / 5.0	5.0
Load compartment		
Volume (cubic metre)	5.8 / 6.7	9.3
Sliding door		
Width x height in mm <sup>1</sup>	1,017 x 1,282	1,017 x 1,282
Tailgate		
Width x height in mm <sup>1</sup>	1,473 x 1,299	
Wing door		
Width x height in mm <sup>1</sup>	1,473 x 1,299	1,473 x 1,694
Turning circle		
in mm <sup>1</sup>	11,900 / 13,200	13,200
Roof load limit		
in kg (2 roof carriers)	100	_
in kg (3 roof carriers)	150	_



1 Please note that these are approximate values and the dimensions may differ due to manufacturing tolerances. 2 Rear wing doors are standard equipment for normal and high roof vans. 3 Optional at extra cost. Please contact your authorised Volkswagen Van Centre for details of the standard equipment and optional extras available. 4 Measured at the floor height of the vehicle. 5 250° opening angle hinges are optional on long wheelbase models. Images shown are for illustrative purposes only. Vehicles shown are not UK specification.

Working with you Design

Assistance systems

Choose your van Transporter 6.1 panel van and kombi van Transporter 6.1 chassis cab and dropside

Customised

sed 4MOTION

Optional equipment

t

Business

Pack

Paint & upholstery

Wheels

Infotainment & connectivity



Price list

Finance options

Finance, insurance, servicing &

warranties

nce, Accessories nnce, ng &




















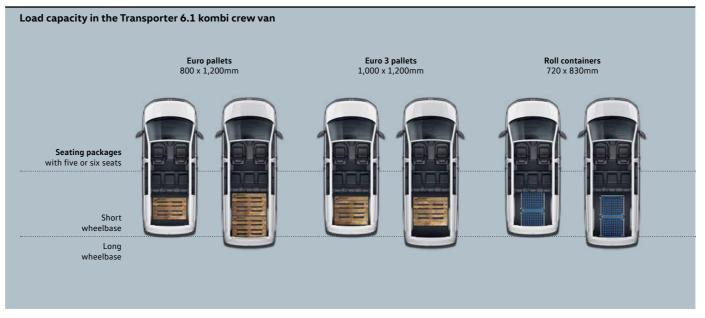
### Kombi crew van dimensions

### Transporter 6.1 kombi crew van

### technical data



Dimensions	Normal roof	High roof
	Short/long wheelbase	Long wheelbase
Passenger/luggage		
compartment		
Area in m² (square metre)	4.3 / 5.0	5.0
Passenger/luggage		
compartment		
Volume (cubic metre)	5.8 / 6.7	9.3
Sliding door	1,017 x 1,264	1,017 x 1,264
Width x height in mm <sup>1</sup>		
Electric sliding door		
Width x height in mm <sup>1</sup>	954 x 1,264	954 x 1,282
Tailgate		
Width x height in mm <sup>1</sup>	1,473 x 1,290	_
Wing door		
Width x height in mm <sup>1</sup>	1,473 x 1,290	1,473 x 1,694
Turning circle		
in mm <sup>1</sup>	11,900 / 13,200	13,200
Roof load limit		
in kg (2 roof carriers)	100	_
in kg (3 roof carriers)	150	_



1 Please note that these are approximate values and the dimensions may differ due to manufacturing tolerances. 2 Measured at the floor height of the vehicle. Images shown are for illustrative purposes only. Vehicles shown are not UK specification.

Working with you

Design

Assistance systems

Choose your van Transporter 6.1 panel van and kombi van Transporter 6.1 chassis cab and dropside

Customised

4MOTION

Optional equipment

Business Pack Paint & upholstery

Wheels

Infotainment & connectivity



Price list

Finance options

Finance, insurance, servicing & warranties

Accessories




















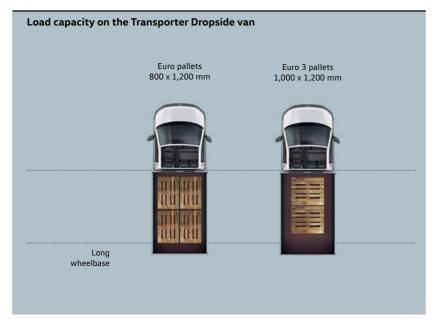
### Chassis cab and Dropside dimensions

### Transporter 6.1 Chassis cab and Dropside

# technical data



Load platform  Area in m² (square metre)  Gross vehicle weight	ng Wheelbase
Area in m² (square metre) 5.  Gross vehicle weight in kg u	7
Area in m² (square metre) 5.  Gross vehicle weight up to the square metre) 5.	7
in kg u <sub> </sub>	
Turning circle	to 3,200
rurning circle	
in mm <sup>1</sup>	3,200
Maximum trailer weight	
in kg u <sub>l</sub>	to 2,500 <sup>2</sup>



1 Please note that these are approximate values and the dimensions may differ due to manufacturing tolerances. 2) The maximum trailer weight varies depending on the engine. 3) Measured at the floor height of the platform. Images shown are for illustrative purposes only. Vehicles shown are not UK specification.









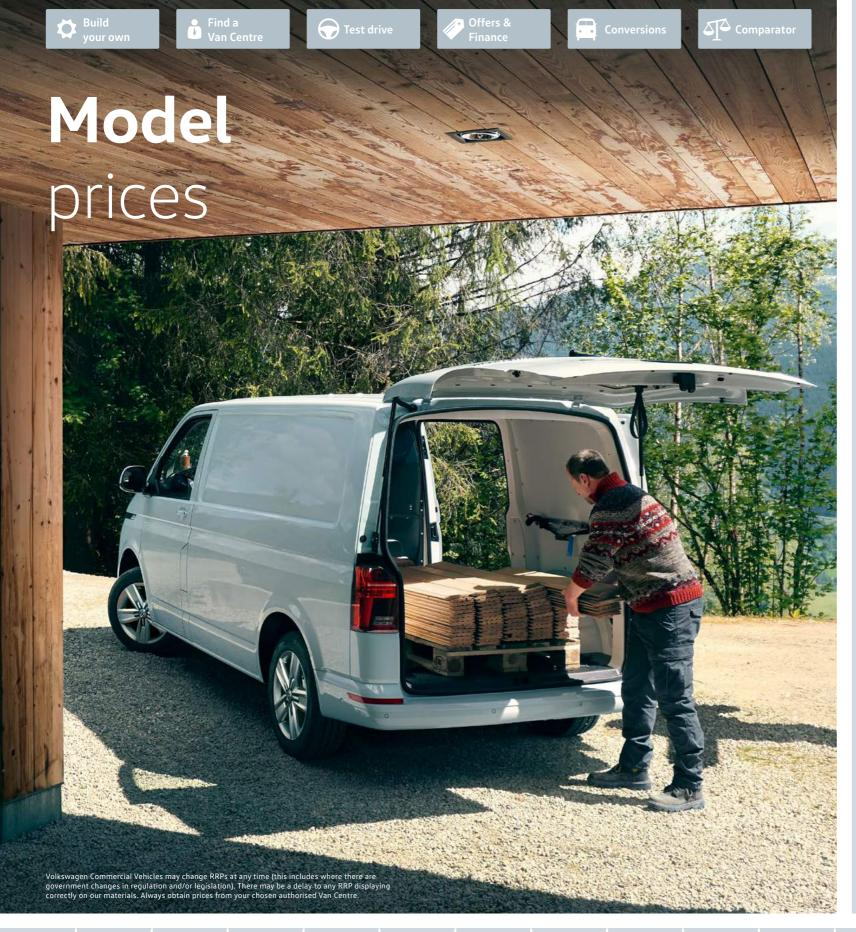






Technical











### \*Manufacturer's on the road (OTR) package.

Delivery to Van Centre	£620.00
Number plates	£20.00
VAT	£128.00
First registration fee	£55.00
Vehicle excise duty (VED) 1st year	£275.00
Basic OTR price (exc. VAT)	£970.00
Total OTR price (inc. VAT)	£1,098.00

Price list

4MOTION

Optional

Business Pack

Paint & upholstery

Infotainment & connectivity

Technical information

Finance options

Finance, insurance, servicing & warranties



















## Panel van model prices

Trimline	Engine/transmission	RDE2 Compliant	Fuel type	Basic exc. VAT	Total inc. VAT	Total RRP inc. OTR* exc. VAT	Total RRP inc. OTR* inc. VAT
Startline SWB							
T26	2.0 TDI 90PS 5-speed manual	Yes	Diesel	£23,350.00	£28,020.00	£24,320.00	£29,118.00
T28	2.0 TDI 90PS 5-speed manual	Yes	Diesel	£23,830.00	£28,596.00	£24,800.00	£29,694.00
	2.0 TDI 110PS 5-speed manual	Yes	Diesel	£24,905.00	£29,886.00	£25,875.00	£30,984.00
	2.0 TDI 150PS 6-speed manual	Yes	Diesel	£26,760.00	£32,112.00	£27,730.00	£33,210.00
T30	2.0 TDI 90PS 5-speed manual	Yes	Diesel	£24,310.00	£29,172.00	£25,280.00	£30,270.00
	2.0 TDI 110PS 5-speed manual	Yes	Diesel	£25,385.00	£30,462.00	£26,355.00	£31,560.00
	2.0 TDI 150PS 6-speed manual	Yes	Diesel	£27,240.00	£32,688.00	£28,210.00	£33,786.00
	2.0 TDI 150PS 7-speed DSG	Yes	Diesel	£29,125.00	£34,950.00	£30,095.00	£36,048.00
T32	2.0 TDI 110PS 5-speed manual	Yes	Diesel	£25,865.00	£31,038.00	£26,835.00	£32,136.00
	2.0 TDI 150PS 6-speed manual	Yes	Diesel	£27,720.00	£33,264.00	£28,690.00	£34,362.00
	2.0 TDI 150PS 7-speed DSG	Yes	Diesel	£29,605.00	£35,526.00	£30,575.00	£36,624.00
	2.0 TDI 150PS 4MOTION 6-speed manual	Yes	Diesel	£30,455.00	£36,546.00	£31,425.00	£37,644.00

<sup>\*</sup> Please click here for more details on manufacturer's on the road (OTR) package.

Volkswagen Commercial Vehicles may change RRPs at any time (this includes where there are government changes in regulation and/or legislation). There may be a delay to any RRP displaying correctly on our materials. Always obtain prices from your chosen authorised Van Centre.






































## Panel van model prices (continued)

Trimline	Engine/transmission	RDE2 Compliant	Fuel type	Basic exc. VAT	Total inc. VAT	Total RRP inc. OTR* exc. VAT	Total RRP inc. OTR* inc. VAT
Highline SWB							
T28	2.0 TDI 110PS 5-speed manual	Yes	Diesel	£27,945.00	£33,534.00	£28,915.00	£34,632.00
	2.0 TDI 150PS 6-speed manual	Yes	Diesel	£29,800.00	£35,760.00	£30,770.00	£36,858.00
	2.0 TDI 150PS 7-speed DSG	Yes	Diesel	£31,685.00	£38,022.00	£32,655.00	£39,120.00
T30	2.0 TDI 110PS 5-speed manual	Yes	Diesel	£28,425.00	£34,110.00	£29,395.00	£35,208.00
	2.0 TDI 150PS 6-speed manual	Yes	Diesel	£30,280.00	£36,336.00	£31,250.00	£37,434.00
	2.0 TDI 150PS 7-speed DSG	Yes	Diesel	£32,165.00	£38,598.00	£33,135.00	£39,696.00
	2.0 BiTDI 204PS 7-speed DSG	Yes	Diesel	£34,955.00	£41,946.00	£35,925.00	£43,044.00
T32	2.0 TDI 150PS 6-speed manual	Yes	Diesel	£31,175.00	£37,410.00	£32,145.00	£38,508.00
	2.0 TDI 150PS 7-speed DSG	Yes	Diesel	£33,060.00	£39,672.00	£34,030.00	£40,770.00
	2.0 TDI 150PS 4MOTION 6-speed manual	Yes	Diesel	£33,910.00	£40,692.00	£34,880.00	£41,790.00
	2.0 BiTDI 204PS 7-speed DSG	Yes	Diesel	£35,435.00	£42,522.00	£36,405.00	£43,620.00
	2.0 BiTDI 204PS 4MOTION 7-speed DSG	Yes	Diesel	£38,170.00	£45,804.00	£39,140.00	£46,902.00

<sup>\*</sup> Please click here for more details on manufacturer's on the road (OTR) package.

Volkswagen Commercial Vehicles may change RRPs at any time (this includes where there are government changes in regulation and/or legislation). There may be a delay to any RRP displaying correctly on our materials. Always obtain prices from your chosen authorised Van Centre.









Pack





























## Panel van model prices (continued)

Trimline	Engine/transmission	RDE2 Compliant	Fuel type	Basic exc. VAT	Total inc. VAT	Total RRP inc. OTR* exc. VAT	Total RRP inc. OTR* inc. VAT
Startline LWB							
T28	2.0 TDI 90PS 5-speed manual	Yes	Diesel	£24,685.00	£29,622.00	£25,655.00	£30,720.00
	2.0 TDI 110PS 5-speed manual	Yes	Diesel	£25,760.00	£30,912.00	£26,730.00	£32,010.00
T30	2.0 TDI 90PS 5-speed manual	Yes	Diesel	£25,165.00	£30,198.00	£26,135.00	£31,296.00
	2.0 TDI 110PS 5-speed manual	Yes	Diesel	£26,240.00	£31,488.00	£27,210.00	£32,586.00
	2.0 TDI 150PS 6-speed manual	Yes	Diesel	£28,095.00	£33,714.00	£29,065.00	£34,812.00
	2.0 TDI 150PS 7-speed DSG	Yes	Diesel	£29,980.00	£35,976.00	£30,950.00	£37,074.00
T32	2.0 TDI 110PS 5-speed manual	Yes	Diesel	£26,720.00	£32,064.00	£27,690.00	£33,162.00
	2.0 TDI 150PS 6-speed manual	Yes	Diesel	£28,575.00	£34,290.00	£29,545.00	£35,388.00
	2.0 TDI 150PS 7-speed DSG	Yes	Diesel	£30,460.00	£36,552.00	£31,430.00	£37,650.00
	2.0 TDI 150PS 4MOTION 6-speed manual	Yes	Diesel	£31,310.00	£37,572.00	£32,280.00	£38,670.00

<sup>\*</sup> Please click here for more details on manufacturer's on the road (OTR) package.

Volkswagen Commercial Vehicles may change RRPs at any time (this includes where there are government changes in regulation and/or legislation). There may be a delay to any RRP displaying correctly on our materials. Always obtain prices from your chosen authorised Van Centre.







Choose your van Transporter 6.1 panel van and

Transporter 6.1 chassis cab and dropside

Customised

4MOTION

Optional

Paint & Business Pack upholstery Wheels

Infotainment & connectivity



Technical





















## Panel van model prices (continued)

Trimline	Engine/transmission	RDE2 Compliant	Fuel type	Basic exc. VAT	Total inc. VAT	Total RRP inc. OTR* exc. VAT	Total RRP inc. OTR* inc. VAT
Highline LWB							
T28	2.0 TDI 150PS 6-speed manual	Yes	Diesel	£30,655.00	£36,786.00	£31,625.00	£37,884.00
	2.0 TDI 150PS 7-speed DSG	Yes	Diesel	£32,540.00	£39,048.00	£33,510.00	£40,146.00
T30	2.0 TDI 110PS 5-speed manual	Yes	Diesel	£29,280.00	£35,136.00	£30,250.00	£36,234.00
	2.0 TDI 150PS 6-speed manual	Yes	Diesel	£31,135.00	£37,362.00	£32,105.00	£38,460.00
	2.0 TDI 150PS 7-speed DSG	Yes	Diesel	£33,020.00	£39,624.00	£33,990.00	£40,722.00
	2.0 BiTDI 204PS 7-speed DSG	Yes	Diesel	£35,810.00	£42,972.00	£36,780.00	£44,070.00
T32	2.0 TDI 150PS 6-speed manual	Yes	Diesel	£32,030.00	£38,436.00	£33,000.00	£39,534.00
	2.0 TDI 150PS 7-speed DSG	Yes	Diesel	£33,915.00	£40,698.00	£34,885.00	£41,796.00
	2.0 TDI 150PS 4MOTION 6-speed manual	Yes	Diesel	£34,765.00	£41,718.00	£35,735.00	£42,816.00
	2.0 BiTDI 204PS 7-speed DSG	Yes	Diesel	£36,290.00	£43,548.00	£37,260.00	£44,646.00
	2.0 BiTDI 204PS 4MOTION 7-speed DSG	Yes	Diesel	£39,025.00	£46,830.00	£39,995.00	£47,928.00

<sup>\*</sup> Please click here for more details on manufacturer's on the road (OTR) package.

Volkswagen Commercial Vehicles may change RRPs at any time (this includes where there are government changes in regulation and/or legislation). There may be a delay to any RRP displaying correctly on our materials. Always obtain prices from your chosen authorised Van Centre.









Transporter 6.1 panel van and

Transporter 6.1 chassis cab and dropside

Customised

4MOTION Optional

Business Pack

Paint & upholstery Wheels

Infotainment & connectivity

Technical information

Finance options

Finance, insurance, servicing &

warranties



















## Kombi crew van model prices

<u>Trimline</u>	Engine/transmission	RDE2 Compliant	Fuel type	Basic exc. VAT	Total inc. VAT	Total RRP inc. OTR* exc. VAT	Total RRP inc. OTR* inc. VAT
Startline SWB							
T30	2.0 TDI 110PS 5-speed manual	Yes	Diesel	£26,785.00	£32,142.00	£27,755.00	£33,240.00
	2.0 TDI 150PS 6-speed manual	Yes	Diesel	£28,640.00	£34,368.00	£29,610.00	£35,466.00
T32	2.0 TDI 150PS 6-speed manual	Yes	Diesel	£29,120.00	£34,944.00	£30,090.00	£36,042.00
	2.0 TDI 150PS 7-speed DSG	Yes	Diesel	£31,005.00	£37,206.00	£31,975.00	£38,304.00
	2.0 TDI 150PS 4MOTION 6-speed manual	Yes	Diesel	£31,855.00	£38,226.00	£32,825.00	£39,324.00
Highline SWB	2.0 TDI 110PS 5-speed manual	Yes	Diesel	£30,190.00	£36,228.00	£31,160.00	£37,326.00
T30	2.0 TDI 110PS 5-speed manual	Yes	Diesel	£30,190.00	£36,228.00	£31,160.00	£37,326.00
	2.0 TDI 150PS 6-speed manual	Yes	Diesel	£32,045.00	£38,454.00	£33,015.00	£39,552.00
	2.0 TDI 150PS 7-speed DSG	Yes	Diesel	£33,930.00	£40,716.00	£34,900.00	£41,814.00
	2.0 BiTDI 204PS 7-speed DSG	Yes	Diesel	£36,720.00	£44,064.00	£37,690.00	£45,162.00
	2.0 BiTDI 204PS 4MOTION 7-speed DSG	Yes	Diesel	£39,455.00	£47,346.00	£40,425.00	£48,444.00
T32	2.0 TDI 110PS 5-speed manual	Yes	Diesel	£31,085.00	£37,302.00	£32,055.00	£38,400.00
	2.0 TDI 150PS 6-speed manual	Yes	Diesel	£32,940.00	£39,528.00	£33,910.00	£40,626.00
	2.0 TDI 150PS 7-speed DSG	Yes	Diesel	£34,825.00	£41,790.00	£35,795.00	£42,888.00
	2.0 TDI 150PS 4MOTION 6-speed manual	Yes	Diesel	£35,675.00	£42,810.00	£36,645.00	£43,908.00
	2.0 BiTDI 204PS 7-speed DSG	Yes	Diesel	£37,200.00	£44,640.00	£38,170.00	£45,738.00
	2.0 BiTDI 204PS 4MOTION 7-speed DSG	Yes	Diesel	£39,935.00	£47,922.00	£40,905.00	£49,020.00

<sup>\*</sup> Please click here for more details on manufacturer's on the road (OTR) package.

Volkswagen Commercial Vehicles may change RRPs at any time (this includes where there are government changes in regulation and/or legislation). There may be a delay to any RRP displaying correctly on our materials. Always obtain prices from your chosen authorised Van Centre.



4MOTION

















Finance, insurance, servicing & warranties





















## Kombi crew van model prices (continued)

	Compliant	Fuel type	exc. VAT	inc. VAT	Total RRP inc. OTR* exc. VAT	Total RRP inc. OTR* inc. VAT
2.0 TDI 110PS 5-speed manual	Yes	Diesel	£28,120.00	£33,744.00	£29,090.00	£34,842.00
2.0 TDI 150PS 6-speed manual	Yes	Diesel	£29,975.00	£35,970.00	£30,945.00	£37,068.00
2.0 TDI 150PS 7-speed DSG	Yes	Diesel	£31,860.00	£38,232.00	£32,830.00	£39,330.00
2.0 TDI 150PS 4MOTION 6-speed manual	Yes	Diesel	£32,710.00	£39,252.00	£33,680.00	£40,350.00
2.0 TDI 150PS 6-speed manual	Yes	Diesel	£33,795.00	£40,554.00	£34,765.00	£41,652.00
2.0 TDI 150PS 7-speed DSG	Yes	Diesel	£35,680.00	£42,816.00	£36,650.00	£43,914.00
2.0 TDI 150PS 4MOTION 6-speed manual	Yes	Diesel	£36,530.00	£43,836.00	£37,500.00	£44,934.00
2.0 BiTDI 204PS 7-speed DSG	Yes	Diesel	£38,055.00	£45,666.00	£39,025.00	£46,764.00
2.0 BiTDI 204PS 4MOTION 7-speed DSG	Yes	Diesel	£40,790.00	£48,948.00	£41,760.00	£50,046.00
	2.0 TDI 150PS 6-speed manual 2.0 TDI 150PS 7-speed DSG 2.0 TDI 150PS 4MOTION 6-speed manual  2.0 TDI 150PS 6-speed manual 2.0 TDI 150PS 7-speed DSG 2.0 TDI 150PS 4MOTION 6-speed manual 2.0 BITDI 204PS 7-speed DSG	2.0 TDI 150PS 6-speed manual  2.0 TDI 150PS 7-speed DSG  2.0 TDI 150PS 4MOTION 6-speed manual  Yes  2.0 TDI 150PS 6-speed manual  Yes  2.0 TDI 150PS 7-speed DSG  Yes  2.0 TDI 150PS 7-speed DSG  Yes  2.0 TDI 150PS 4MOTION 6-speed manual  Yes  2.0 TDI 150PS 4MOTION 6-speed manual  Yes	2.0 TDI 150PS 6-speed manual  2.0 TDI 150PS 7-speed DSG  2.0 TDI 150PS 4MOTION 6-speed manual  2.0 TDI 150PS 6-speed manual  2.0 TDI 150PS 6-speed manual  Yes  Diesel  2.0 TDI 150PS 7-speed DSG  Yes  Diesel  2.0 TDI 150PS 4MOTION 6-speed manual  Yes  Diesel  2.0 TDI 150PS 4MOTION 6-speed manual  Yes  Diesel  2.0 TDI 150PS 4MOTION 6-speed manual  Yes  Diesel  Diesel	2.0 TDI 150PS 6-speed manual       Yes       Diesel       £29,975.00         2.0 TDI 150PS 7-speed DSG       Yes       Diesel       £31,860.00         2.0 TDI 150PS 4MOTION 6-speed manual       Yes       Diesel       £32,710.00         2.0 TDI 150PS 6-speed manual       Yes       Diesel       £33,795.00         2.0 TDI 150PS 7-speed DSG       Yes       Diesel       £35,680.00         2.0 TDI 150PS 4MOTION 6-speed manual       Yes       Diesel       £36,530.00         2.0 BITDI 204PS 7-speed DSG       Yes       Diesel       £38,055.00	2.0 TDI 150PS 6-speed manual       Yes       Diesel       £29,975.00       £35,970.00         2.0 TDI 150PS 7-speed DSG       Yes       Diesel       £31,860.00       £38,232.00         2.0 TDI 150PS 4MOTION 6-speed manual       Yes       Diesel       £32,710.00       £39,252.00         2.0 TDI 150PS 6-speed manual       Yes       Diesel       £33,795.00       £40,554.00         2.0 TDI 150PS 7-speed DSG       Yes       Diesel       £35,680.00       £42,816.00         2.0 TDI 150PS 4MOTION 6-speed manual       Yes       Diesel       £36,530.00       £43,836.00         2.0 BiTDI 204PS 7-speed DSG       Yes       Diesel       £38,055.00       £45,666.00	2.0 TDI 150PS 6-speed manual  Yes Diesel £29,975.00 £35,970.00 £30,945.00  2.0 TDI 150PS 7-speed DSG  Yes Diesel £31,860.00 £38,232.00 £32,830.00  2.0 TDI 150PS 4MOTION 6-speed manual  Yes Diesel £32,710.00 £39,252.00 £33,680.00  2.0 TDI 150PS 6-speed manual  Yes Diesel £33,795.00 £40,554.00 £34,765.00  2.0 TDI 150PS 7-speed DSG  Yes Diesel £35,680.00 £42,816.00 £36,650.00  2.0 TDI 150PS 4MOTION 6-speed manual  Yes Diesel £36,530.00 £43,836.00 £37,500.00  2.0 BiTDI 204PS 7-speed DSG  Yes Diesel £38,055.00 £45,666.00 £39,025.00

<sup>\*</sup> Please click here for more details on manufacturer's on the road (OTR) package.

Volkswagen Commercial Vehicles may change RRPs at any time (this includes where there are government changes in regulation and/or legislation). There may be a delay to any RRP displaying correctly on our materials. Always obtain prices from your chosen authorised Van Centre.





















Price list



















## Chassis cab and Dropside model prices

Trimline	Engine/transmission	RDE2 Compliant	Fuel type	Basic exc. VAT	Total inc. VAT	Total RRP inc. OTR* exc. VAT	Total RRP inc. OTR* inc. VAT
Dropside – Long wheelbas	se, single cab						
T30	2.0 TDI 110PS 5-speed manual	Yes	Diesel	£24,580.00	£29,496.00	£25,550.00	£30,594.00
	2.0 TDI 150PS 7-speed DSG	Yes	Diesel	£28,320.00	£33,984.00	£29,290.00	£35,082.00
Chassis cab – Long wheelb	pase, single cab						
T32	2.0 TDI 150PS 6-speed manual	Yes	Diesel	£26,160.00	£31,392.00	£27,130.00	£32,490.00
	2.0 TDI 150PS 7-speed DSG	Yes	Diesel	£28,045.00	£33,654.00	£29,015.00	£34,752.00

<sup>\*</sup> Please click here for more details on manufacturer's on the road (OTR) package.

Volkswagen Commercial Vehicles may change RRPs at any time (this includes where there are government changes in regulation and/or legislation). There may be a delay to any RRP displaying correctly on our materials. Always obtain prices from your chosen authorised Van Centre.





4MOTION



































**Highline** 

### Options - panel van and kombi crew van

Paint	PR Code		Basic exc. VAT	Total RRP inc. VAT	Basic exc. VAT	Total RRP inc. VAT
Solid. Bright Orange <sup>1,2</sup> (E3E3), Candy White (B4B4), Cherry Red <sup>2</sup> (4B4B), Ascot Grey <sup>2</sup> (6U6U), Pure Grey (J2J2).	As shown	PV/K	0	0	0	0
<b>Metallic.</b> Bay Leaf Green (C4C4), Fortana Red (I9I9), Indium Grey <sup>2</sup> (X3X3), Mojave Beige (1B1B), Starlight Blue <sup>2</sup> (3S3S), Copper Bronze (5A5A), Ravenna Blue (5Z5Z), Reflex Silver <sup>2</sup> (8E8E).	As shown	PV/K	£645.00	£774.00	£645.00	£774.00
Pearl effect. Deep Black (2T2T).	As shown	PV/K	£645.00	£774.00	£645.00	£774.00

### Upholstery

		_				
Seat trim covers in Titanium Black 'Double Grid' cloth.  Dashboard upper in Titanium Black, dashboard lower in Palladium, floor covering in Titanium Black.	NOA/PX	PV/K	•	•	-	-
Seat trim covers in Titanium Black 'Bricks' cloth.  Dashboard upper in Titanium Black, dashboard lower in Palladium, floor covering in Titanium Black.	NOE/PX	PV/K	-	-	•	•
Seat trim covers in Palladium 'Robusta' cloth. <sup>3</sup> Dashboard upper in Titanium Black, dashboard lower in Palladium, floor covering in Titanium Black.	NOR/GN	PV/K	£130.00	£156.00	£130.00	£156.00
Seat trim covers in Palladium 'Leatherette Mesh'.  Dashboard upper in Titanium Black, dashboard lower in Palladium, floor covering in Titanium Black.	N2Q/GN	PV/K	£70.00	£84.00	£70.00	£84.00

• Standard - Not available o At no extra cost

Where additional equipment is required by chosen options, this will be at additional cost. See the relevant option for recommended pricing or consult your local authorised Van Centre.

- 1 Bright Orange is only available on Startline.
- $2\ \ \text{These paints are also available as an optional extra in conjunction with a high roof at an extra cost.}$
- 3 Only available for the driver and front passenger seats. For kombi crew vans, 2nd row of seats will be supplied in 'Mesh' leatherette.

#### PV Panel van K kombi crew van

Volkswagen Commercial Vehicles may change RRPs at any time (this includes where there are government changes in regulation and/or legislation). There may be a delay to any RRP displaying correctly on our materials. Always obtain prices from your chosen authorised Van Centre.

# Upgrade your Transporter 6.1 with the discounted Business Pack. Now you can drive away in an upgraded Volkswagen Transporter 6.1 for less.

Your Volkswagen Transporter 6.1 Startline can now feature rear parking sensors, climatic air-conditioning and an alarm for as little as £1,045 +VAT. This pack provides you and your business with savings on some of our most popular and valuable features, so your business can stay ahead of the curve without breaking the bank. Available on Startline for both panel van and kombi crew van models.



. . . . . .

























### Options - panel van and kombi crew van (continued)

				Startline		Highline
Seating	PR Code		Basic exc. VAT	Total RRP inc. VAT	Basic exc. VAT	Total RRP inc. VAT
2-seater bench on the driver's side and individual seat with 'easy-entry' feature on the passenger side in second row of seats.	3UF	K	£135.00	£162.00	£135.00	£162.00
Armrest for driver's seat.	4\$3	PV/K	•	•	•	•
Aurona for both from a control of the control of th	4.01	PV	£80.00	£96.00	£80.00	£96.00
<b>Armrest for both front seats.</b> Only in combination with the single front passenger seat 3TH.	4S1	K	£80.00	£96.00	•	•
Dual massagement in sub	27.1	PV	•	•	•	•
Dual passenger seat in cab.	3TJ	K	£220.00	£264.00	£215.00	£258.00
<b>Dual passenger seat in cab with integrated storage compartment.</b> Not in combination with heated driver and front passenger	2.1.0	PV	£110.00	£132.00	£110.00	£132.00
seats 4A3.	3TS	K	£285.00	£342.00	£270.00	£324.00
Heated driver and front passenger seats.  Separately controllable. Only in combination with either Climatic cab A/C, Climatic cab A/C with manual passenger heating, Climatic cab and passenger A/C (semi-automatic) with manual passenger compartment heating system at additional cost.	4A3	PV/K	£315.00	£378.00	£315.00	£378.00
Height-adjustment (manual) and lumbar support (manual) for driver and single front passenger seats.		PV	£110.00	£132.00	£110.00	£132.00
Only in combination with single front passenger seat.	7P4/3L3	K	£110.00	£132.00	•	•
Single front passenger seat. For panel van models. Only in combination with armrest for driver and front passenger seats 4S1 at	2711	PV	0	0	0	0
an additional cost. Only in combination with height-adjustment (manual) 3L3 and lumbar support (manual) 7P4 for driver and single front passenger seats at no additional cost.	3TH	K	•	•	•	•
Swivel seat. Driver seat not height-adjustable. Only in combination with swivelling front passenger seat 3TD, without height-adjustment 3LO and lumbar support (manual) 7P4 for both front seats at no additional cost. On panel van models this option will also remove the standard bulkhead.	3SD	PV/K	£110.00	£132.00	£110.00	£132.00
Swivel seat. Front passenger seat not height-adjustable. Only in combination with armrests for both front seats 4S1 and lumbar support (manual) 7P4 for both front seats at no additional cost. On panel van models this option will also remove the standard bulkhead.	3TD	PV/K	£110.00	£132.00	£110.00	£132.00

• Standard - Not available o At no extra cost

Where additional equipment is required by chosen options, this will be at additional cost. See the relevant option for recommended pricing or consult your local authorised Van Centre.

#### PV Panel van K kombi crew van

Volkswagen Commercial Vehicles may change RRPs at any time (this includes where there are government changes in regulation and/or legislation). There may be a delay to any RRP displaying correctly on our materials. Always obtain prices from your chosen authorised Van Centre.





4MOTION

Business Pack

Paint & upholstery Wheels

Infotainment & connectivity



. . . . . .



Finance, insurance, servicing & warranties Accessories



















Highline

### Options – panel van and kombi crew van (continued)

				Startime		riigiiiiie
Wheels and tyres	PR Code		Basic exc. VAT	Total RRP inc. VAT	Basic exc. VAT	Total RRP inc. VAT
<b>16" Clayton alloy wheels.</b> 6.5J x 16. Four alloys. Standard on Highline T28 and T30 with 110PS and 150PS engines.	Z3E	PV/K	£710.00	£852.00	•	•
<b>17" Devonport alloy wheels.</b> 7J x 17. Four alloys. Standard on Highline T32 and 204PS engines.	Z8F	PV/K	-	-	•	•
17" All-weather tyres. 7J x 17 with 215/60 R17 C 109/107T with optimised rolling resistance.	J13	PV/K	£140.00	£168.00	£140.00	£168.00
All-weather tyres. Please contact your local Van Centre for availability on specific models.	Q31/Q33	PV/K	From £140.00	From £168.00	From £140.00	From £168.00
Wheel and tyre accessories						
Tyre mobility kit in lieu of spare wheel. Includes 12V compressor and tyre sealant.	1G8	PV/K	0	0	0	0
Audio and communications						
Composition Colour DAB+ radio with 6.5" touch-screen.	181	PV/K	•	•	•	•
<b>Discover Media navigation system with 8.0" touch-screen including 'Streaming &amp; Internet'.</b> Only in combination with free 1 year We Connect Plus Z22. Subsequent years at an additional cost.	ZIE	PV/K	£1,130.00	£1,356.00	£1,130.00	£1,356.00

• Standard - Not available o At no extra cost

Where additional equipment is required by chosen options, this will be at additional cost. See the relevant option for recommended pricing or consult your local authorised Van Centre. Detailed information regarding tyre efficiency labelling and technical specifications on all potential tyre fitments can be found by visiting the Volkswagen Commercial Vehicles online car configurator at www.volkswagen-vans.co.uk/en/configurator.html

PV Panel van K kombi crew van

Volkswagen Commercial Vehicles may change RRPs at any time (this includes where there are government changes in regulation and/or legislation). There may be a delay to any RRP displaying correctly on our materials. Always obtain prices from your chosen authorised Van Centre.



Design

Assistance systems

Choose your van Transporter 6.1 panel van and

Transporter 6.1 chassis cab and dropside

Customised

4MOTION

Optional

Rusiness Pack upholstery

Paint &

Wheels Infotainment

& connectivity information

Technical

Finance options . . . . . .

Finance. insurance, servicing & warranties



















Highline

### Options – panel van and kombi crew van (continued)

				Juli tille		riigiiiiie
Comfort and convenience	PR Code		Basic exc. VAT	Total RRP inc. VAT	Basic exc. VAT	Total RRP inc. VAT
Carpet floor covering in cab.	5AE	PV/K	£100.00	£120.00	£100.00	£120.00
Front fog lights with cornering function.	8WH	PV/K	£360.00	£432.00	•	•
High Beam Assist.	8G1	PV/K	-	-	£140.00	£168.00
LED headlights with LED daytime running lights and LED tail lights. Only in combination with a tailgate.	PXE	PV/K	-	-	£1,165.00	£1,398.00
LED headlights with separate LED daytime running lights.	PXH	PV/K	-	-	£1,005.00	£1,206.00
Tura proceura loce indicator	7K1	PV	£60.00	£72.00	£60.00	£72.00
Tyre pressure loss indicator.	/ KI	K	•	•	•	•
Tyre pressure monitoring system. Visual display of each tyre pressure is shown in the Multi-function display.	7K3	PV/K	£150.00	£180.00	£150.00	£180.00
Washer fluid level indicator and heated washer nozzles.	8W4	PV/K	£50.00	£60.00	£50.00	£60.00

#### **Driver assistance**

Parking sensors, front and rear.	7X2	PV/K	£470.00	£564.00	•	•
Parking sensors, front and rear with Park Assist. Only in combination with a tailgate.	7X5	PV/K	£755.00	£906.00	£290.00	£348.00
Active Lane Assist with Side Assist. Only in combination with a tailgate.	ZOX	PV/K	-	-	£1,025.00	£1,230.00

<sup>•</sup> Standard - Not available O At no extra cost

Where additional equipment is required by chosen options, this will be at additional cost. See the relevant option for recommended pricing or consult your local authorised Van Centre.

#### PV Panel van K kombi crew van

Volkswagen Commercial Vehicles may change RRPs at any time (this includes where there are government changes in regulation and/or legislation). There may be a delay to any RRP displaying correctly on our materials. Always obtain prices from your chosen authorised Van Centre.

### Upgrade your Transporter 6.1 with the discounted Business Pack. Now you can drive away in an upgraded Volkswagen Transporter 6.1 for less.

Your Volkswagen Transporter 6.1 Startline can now feature rear parking sensors, climatic air-conditioning and an alarm for as little as £1,045 +VAT.



. . . . . .



Assistance systems

Choose your van Transporter 6.1 panel van and

Transporter 6.1 chassis cab and dropside

Customised

4MOTION

Rusiness Pack

Paint & upholstery Wheels

Infotainment & connectivity

information

Technical

Finance options

Finance. insurance, servicing & warranties



















### Options - panel van and kombi crew van (continued)

				Startline		Highline	
Driver assistance (continued)	PR Code		Basic exc. VAT	Total RRP inc. VAT	Basic exc. VAT	Total RRP inc. VAT	
Adaptive Cruise Control (ACC).	PAC	PV/K	£355.00	£426.00	•	•	
Rear-view camera system.	KA1	PV/K	£250.00	£300.00	£250.00	£300.00	
<b>Trailer Assist with parking sensors front and rear.</b> Only in combination with a tailgate, folding door mirrors (standard on Highline) and tow bar preparation 1D7 or removable/lockable tow bar 1D2 at additional cost.	PAT	PV/K	£1,040.00	£1,248.00	£565.00	£678.00	
<b>Trailer Assist with Park Assist, parking sensors front and rear with rear-view camera.</b> Only in combination with a tailgate, folding door mirrors 6XP (standard on Highline) and tow bar preparation 1D7 or removable/lockable tow bar 1D2 at additional cost.	PAU	PV/K	£1,240.00	£1,488.00	£770.00	£924.00	
<b>Traffic Sign Recognition.</b> Only in combination with the Discover Media navigation system with 8.0" touch-screen including 'Streaming & Internet' ZIE.	QR9	PV/K	£240.00	£288.00	£240.00	£288.00	
Packages							

•						
<b>Business Package.</b> Climatic air conditioning system, rear parking sensors and an anti-theft alarm with interior monitoring in cab, backup horn and towing protection.	W56	PV/K	£1,045.00	£1,254.00	-	-
<b>Comfort Package.</b> Includes an additional 12V socket in the dashboard, one waste bin, additional sound deadening and noise suppression measures, grab handles on A-pillar, folding grab handles on B-pillar and sun visors with mirrors.	ZA9	PV	£255.00	£306.00	•	•
Courier Package. Includes interior upholstery in Palladium 'Robusta' cloth, protective film on entry step in driver's door, stronger seal on driver's door, uprated starter battery (92 Ah) with increased alternator capacity (250A) and strengthened drive shaft.	PC6	PV	£325.00	£390.00	£325.00	£390.00
Exterior Package. Includes body-coloured bumpers, exterior door mirror housings and door handles.	PL4	PV/K	£700.00	£840.00	•	•
Load Compartment Package. Includes full height ply-lining, C-rails in side panels in cargo area and tow bar preparation.	ZZ5	PV	£760.00	£912.00	£760.00	£912.00

• Standard - Not available o At no extra cost

Where additional equipment is required by chosen options, this will be at additional cost. See the relevant option for recommended pricing or consult your local authorised Van Centre.

PV Panel van K kombi crew van

Volkswagen Commercial Vehicles may change RRPs at any time (this includes where there are government changes in regulation and/or legislation). There may be a delay to any RRP displaying correctly on our materials. Always obtain prices from your chosen authorised Van Centre.

### Upgrade your Transporter 6.1 with the discounted Business Pack. Now you can drive away in an upgraded Volkswagen Transporter 6.1 for less.

Your Volkswagen Transporter 6.1 Startline can now feature rear parking sensors, climatic air-conditioning and an alarm for as little as £1,045 +VAT.





systems

Choose your van Transporter 6.1 panel van and

Transporter 6.1 chassis cab and dropside

Customised

4MOTION

Rusiness Pack

Paint & upholstery Wheels

Infotainment

& connectivity

Technical information

options

Finance. insurance, servicing & warranties



















**Highline** 

### Options – panel van and kombi crew van (continued)

				otal time	Thigh the same of	
Body and chassis	PR Code		Basic exc. VAT	Total RRP inc. VAT	Basic exc. VAT	Total RRP inc. VAT
Electric sliding door driver and passenger's side.	PT4	K	£990.00	£1,188.00	£990.00	£1,188.00
Exterior mirrors, power folding.	6XP	PV/K	£145.00	£174.00	•	•
High roof, body-coloured rear wing doors with windows. LWB only. Not available with Pure Grey, Bay Leaf Green, Copper Bronze, Fortana Red, Mojave Beige, Ravenna Blue or Deep Black paint finishes. Only in combination with heat insulating glass QL3 in lieu of privacy glass on Highline kombi crew van models.	ZD6	К	£1,405.00	£1,686.00	£1,405.00	£1,686.00
<b>High roof, body-coloured rear wing doors without windows.</b> LWB only. Not available with Pure Grey, Bay Leaf Green, Copper Bronze, Fortana Red, Mojave Beige, Ravenna Blue or Deep Black paint finishes.	ZD7	PV/K	£1,385.00	£1,662.00	£1,385.00	£1,662.00
<b>High roof, rear wing doors with windows.</b> LWB only. Candy White only. Only in combination with heat insulating glass QL3 in lieu of privacy glass on Highline kombi crew van models.	ZD2	K	£1,255.00	£1,506.00	£1,255.00	£1,506.00
High roof, rear wing doors without windows. LWB only. Candy White only.	ZD3	PV/K	£1,240.00	£1,488.00	£1,240.00	£1,488.00
Hill descent control. 4MOTION only.	UG5	PV/K	£105.00	£126.00	£105.00	£126.00
Manual side sliding door, driver's side.	5R2	PV/K	£670.00	£804.00	£670.00	£804.00
Mechanical rear differential lock. 4MOTION only.	1Y4	PV/K	£635.00	£762.00	£635.00	£762.00
Power latching for sliding door, driver's side. Includes cost of additional sliding door on driver's side.	5R7	PV/K	£800.00	£960.00	£800.00	£960.00
Power latching for sliding door, passenger's side.	5Q7	PV/K	£140.00	£168.00	£140.00	£168.00
Rear wing doors with 250° hinges. LWB only.	5V4	PV/K	£355.00	£426.00	£355.00	£426.00

Standard - Not available O At no extra cost

Where additional equipment is required by chosen options, this will be at additional cost. See the relevant option for recommended pricing or consult your local authorised Van Centre.

#### PV Panel van K kombi crew van

Volkswagen Commercial Vehicles may change RRPs at any time (this includes where there are government changes in regulation and/or legislation). There may be a delay to any RRP displaying correctly on our materials. Always obtain prices from your chosen authorised Van Centre.

### Upgrade your Transporter 6.1 with the discounted Business Pack. Now you can drive away in an upgraded Volkswagen Transporter 6.1 for less.

Your Volkswagen Transporter 6.1 Startline can now feature rear parking sensors, climatic air-conditioning and an alarm for as little as £1,045 +VAT.



. . . . .



4MOTION



















Highline

### Options - panel van and kombi crew van (continued)

				Startime		nigillile
Body and chassis (continued)	PR Code		Basic exc. VAT	Total RRP inc. VAT	Basic exc. VAT	Total RRP inc. VAT
Mounting rails on the roof (preparation for removable roof rack).	3\$4	PV/K	£120.00	£144.00	£120.00	£144.00
Mudflaps.	6N2	PV/K	£140.00	£168.00	£140.00	£168.00
Rear wing doors with heated windows.	ZH1	K	£190.00	£228.00	£190.00	£228.00
Tailgate without window.	3RB	PV	0	0	0	0
	ZH6	K	0	0	0	0
Tailgate without window, power latching.	3RH	PV	£55.00	£66.00	£55.00	£66.00
rangate without window, power latching.	ZH5	K	£60.00	£72.00	£60.00	£72.00
	ZH7	PV	0	0	0	0
Tailgate with heated rear window.	ΔΠ/	K	•	•	•	•
Tailgate with window, electric.	ZEH	K	£600.00	£720.00	£600.00	£720.00
Tailgate with window, power latching. On panel van models, only in combination with rubber floor covering in load	3RJ	PV	-	-	£140.00	£168.00
compartment ZU2.	SKJ	K	£140.00	£168.00	£140.00	£168.00
Tow bar preparation (including trailer stabilisation).	1D7	PV/K	£225.00	£270.00	£225.00	£270.00
<b>Tow bar removable/lockable (including trailer stabilisation).</b> Only in combination with reinforced rear suspension 2MK or reinforced rear suspension and shock absorption 1BJ at no additional costs on T28 and T30 models.	1D2	PV/K	£650.00	£780.00	£650.00	£780.00
Without model designation badge with badge for engine designation.	ONA	PV/K	0	0	0	0
Cargo area						
Bulkhead, full with fixed window.	ZZ3	PV	£125.00	£150.00	£125.00	£150.00
Rubber floor covering in load compartment with rear loading edge protection and step illumination.	ZU2	PV	£200.00	£240.00	£200.00	£240.00

<sup>•</sup> Standard - Not available O At no extra cost

Where additional equipment is required by chosen options, this will be at additional cost. See the relevant option for recommended pricing or consult your local authorised Van Centre.

PV Panel van K kombi crew van

Volkswagen Commercial Vehicles may change RRPs at any time (this includes where there are government changes in regulation and/or legislation). There may be a delay to any RRP displaying correctly on our materials. Always obtain prices from your chosen authorised Van Centre.





















Price list

. . . . .



Finance, insurance, servicing & warranties





















**Highline** 

### Options - panel van and kombi crew van (continued)

Heating and ventilation	PR Code		Basic exc. VAT	Total RRP inc. VAT	Basic exc. VAT	Total RRP inc. VAT
Electronically controlled air conditioning system.  See Business Pack offer.	КН6	PV	£1,195.00	£1,434.00	•	•
	W50	K	£1,195.00	£1,434.00	•	•
Electronically controlled front air conditioning system and second heating system in passenger compartment.	KC2	PV/K	£1,440.00	£1,728.00	£265.00	£318.00
Programmable parking heater (air) with radio remote control, auxiliary heater (coolant) and second battery.  Only in combination with a single front passenger seat 3TH and basic CFCU with terminal block.	PW5	PV/K	£2,680.00	£3,216.00	£2,680.00	£3,216.00
Safety and security						
Anti-theft alarm system with interior monitoring in cab, back-up horn and tow-away protection.  See Business Pack offer.	Z4G	PV/K	£280.00	£336.00	•	•
First aid kit with warning triangle and safety vest.	1T9	PV/K	£50.00	£60.00	£50.00	£60.00
Four remote control folding keys. Two additional remote folding keys. Only for vehicles without a bulkhead.	8QM	PV/K	£100.00	£120.00	£100.00	£120.00

• Standard - Not available O At no extra cost

Where additional equipment is required by chosen options, this will be at additional cost. See the relevant option for recommended pricing or consult your local authorised Van Centre.

#### PV Panel van K kombi crew van

Volkswagen Commercial Vehicles may change RRPs at any time (this includes where there are government changes in regulation and/or legislation). There may be a delay to any RRP displaying correctly on our materials. Always obtain prices from your chosen authorised Van Centre.

### Upgrade your Transporter 6.1 with the discounted Business Pack. Now you can drive away in an upgraded Volkswagen Transporter 6.1 for less.

Your Volkswagen Transporter 6.1 Startline can now feature rear parking sensors, climatic air-conditioning and an alarm for as little as £1,045 +VAT.















Infotainment & connectivity

























Highline

### Options - panel van and kombi crew van (continued)

Windows				Startime		Highline
		PR Code		Total RRP inc. VAT	Basic exc. VAT	Total RRP inc. VAT
Rear heated window with window wiper and washer system. Only in combination with a tailgate.	4HS	PV	£145.00	£174.00	£145.00	£174.00
Window in front and closed side panel in rear, in passenger/load compartment on driver's side. Removes sliding function.	4JT	K	0	0	0	0
Window in front and closed side panel in rear, in passenger/load compartment on passenger's side. Removes sliding function.	4FT	K	0	0	0	0
Converter options						
Additional 12V socket in dashboard.	EU1	PV/K	£50.00	£60.00	•	•
Basic CFCU with terminal block.	IS2	PV/K	£420.00	£504.00	£420.00	£504.00
Basic CFCU with terminal block, bodybuilder configuration and telematics preparation.	IS3	PV/K	£655.00	£786.00	£655.00	£786.00
CFCU Preparation.	IP4	PV/K	£110.00	£132.00	£110.00	£132.00
Console on dashboard with 1 DIN slot and positions for additional switches. In lieu of standard tray.	5FD	PV/K	£65.00	£78.00	£65.00	£78.00
Second battery (68 Ah, AGM) with cut-off relay.	8FB	PV/K	£250.00	£300.00	£250.00	£300.00
Second battery (68 Ah, AGM) with cut-off relay and battery monitoring. Only in combination with basic CFCU with terminal block IS2 at additional cost.	8FL	PV/K	£285.00	£342.00	£285.00	£342.00
Second battery (75 Ah, AGM) with cut-off relay and battery monitoring. Only in combination with single front passenger seat 3TH and basic CFCU with terminal block.	8FE	PV/K	£305.00	£366.00	£305.00	£366.00
Smart digital tachograph. Only in combination with console on dashboard 5FD at an additional cost.	9NI	PV/K	£665.00	£798.00	£665.00	£798.00
Uprated starter battery (92 Ah, AGM) and increased alternator capacity.	NY4	PV/K	£220.00	£264.00	£220.00	£264.00
<b>Window van Pack.</b> Includes climatic air conditioning, illuminated glovebox, removal of 3-seat bench in 2nd row, windows in 3rd row (in lieu of solid panels), M1 registration.	P40	K	£565.00	£678.00	-£615.00	-£738.00
Without bulkhead. Only in combination with swivel seats at an additional cost, and without load lashing rings 6B0 or lashing rings 6B1 at no additional cost.	PUK	PV	0	0	0	0

• Standard - Not available O At no extra cost

Where additional equipment is required by chosen options, this will be at additional cost. See the relevant option for recommended pricing or consult your local authorised Van Centre.

PV Panel van K kombi crew van

Volkswagen Commercial Vehicles may change RRPs at any time (this includes where there are government changes in regulation and/or legislation). There may be a delay to any RRP displaying correctly on our materials. Always obtain prices from your chosen authorised Van Centre.





Assistance systems

Choose your van Transporter 6.1 panel van and

Transporter 6.1 chassis cab and dropside

Customised

4MOTION

Business Paint & upholstery

Pack

Wheels

Infotainment & connectivity

Technical information

. . . . .

Finance options

Finance, insurance, servicing & warranties



















## Finance made simple

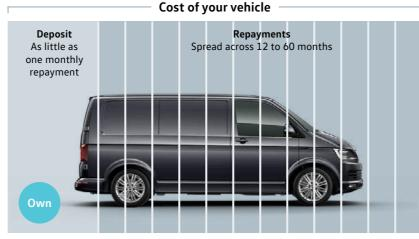
## As dedicated to finance as we are to your new Transporter 6.1

Learn more about our range of finance products to find a finance package that suits your budget. Alternatively, 'Click on' the Offers & Finance button above to find out more about our latest offers to help your business thrive.



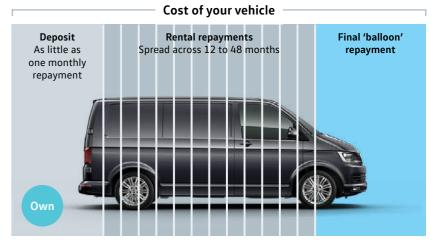
### **Solutions Personal Contract Plan**

Not sure if you want to own or hire? Make the decision later. Pay monthly payments for the length of your agreement. At the end you can decide to keep (once all payments have been made), upgrade or return the vehicle.



#### **Hire Purchase**

Make all the regular monthly payments. At the end the vehicles is yours.



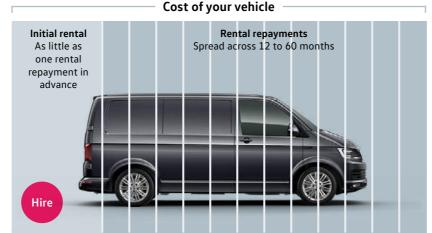
#### Lease Purchase

Make lower monthly payments by deferring an amount until the end. Once paid the vehicle is yours.

### Cost of your vehicle Initial rental Rental repayments As little as Spread across 12 to 60 months one rental repayment

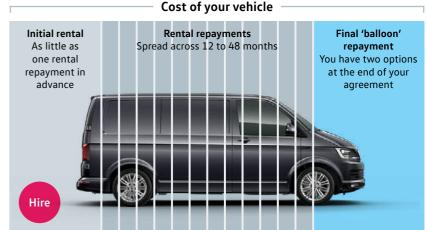
#### **Contract Hire**

Pay fixed monthly rentals to hire the vehicle. Look after it so at the end you can return it hassle free.



### Finance Lease (full pay out)

Pay monthly rentals to hire the vehicle. At the end you have two options. Sell the vehicle and receive a percentage of the sale proceeds. Or retain the use of your vehicle by paying a reduced annual rental.



### Finance Lease (balloon repayment)

Pay monthly rentals to hire the vehicle. At the end you have two options. Sell the vehicle to settle the outstanding amount and receive any excess sale proceeds. Or pay the 'balloon' payment and retain the use of your vehicle by paying a reduced annual rental.

Finance subject to status. Available to 18s and over in the UK only. Terms and Conditions apply. Volkswagen Commercial Vehicle Financial Services.

Working with you

Design

Assistance

Choose

Transporter 6.1 panel van and

Transporter 6.1 chassis cab and dropside

Customised

Ontional

Rusiness Pack

Paint & upholstery Wheels

Infotainment Technical & connectivity information

Price list

Finance

Finance. Accessories insurance, servicing &

warranties



















### Finance, insurance, servicing and warranties

#### Finance and insurance.1

When it comes to paying for your van, we've got options including Contract Hire and Finance Lease, or Hire Purchase. We can also offer you competitive insurance with lots of features and benefits as standard.

#### A choice of packages.2

Whether you prefer to lease your vehicles, with none of the concerns of ownership and the freedom to change models easily, or purchase outright to own the vehicle that's perfect for your business, we're here to help you consider your options.

You can go flexible, by choosing a payment plan that suits your finances, with options to reduce your monthly costs and your repayment period. Or choose a fixed monthly price that allows you to budget confidently for the longer term.

You can even include your road tax and servicing costs to arrive at one simple, all-inclusive payment. For more information, pick up a finance brochure, or ask at your Van Centre.

### Volkswagen Commercial Vehicle Van Insurance.<sup>3</sup>

#### Complimentary Drive Away Insurance

Every new and used Volkswagen Commercial Vehicle comes with five days' complimentary Drive Away Insurance, so you can enjoy your new vehicle from day one. We will also provide you with a quote, giving you the option to purchase annual cover, so you can enjoy the same peace-of-mind for a further twelve months. Please speak to your local Volkswagen Van Centre for further details.

Subject to eliaibility. Five days' Drive Away Insurance cannot be used in conjunction with any other insurance offer.

Comprehensive van insurance, designed specifically for Volkswagen Commercial Vehicles. to offer you maximum convenience with minimum hassle - just as you'd expect.

If you take out a new Volkswagen Commercial Vehicle Van Insurance policy you will receive the following benefits at no additional cost:

- All repairs are carried out by Volkswagen Commercial Vehicles' Trained Technicians in Volkswagen Commercial Vehicles' Authorised Repairers
- Genuine parts and accessories (excludes windscreen claims)
- Courtesy van while yours is being repaired
- Cover for the full cost of repairs to chips or other small damage to your windscreen
- Up to 90 days' foreign travel cover, when using your van abroad
- Up to £250 cover for personal belongings that are lost or damaged following an accident,

For more information or to get a quote, call us on: 0345 877 6355

We're available Monday to Friday 9am-6pm.

Alternatively, visit: www.insurewithvwcv.co.uk

#### Volkswagen Commercial Vehicle GAP Insurance.4

If your Volkswagen Commercial Vehicle is written off, your motor insurer will usually settle your claim based on the current market value of your vehicle. This could be substantially less than the original value of your vehicle.

Volkswagen Commercial Vehicle GAP (also known as 'Guaranteed Asset Protection') Insurance helps to bridge the payment gap to get you back in a new Volkswagen Commercial Vehicle. Whether you purchase, finance, lease or hire your vehicle, Volkswagen Commercial Vehicle GAP Insurance is available and can be arranged up to 60 days after you have collected your new or

For more information about Volkswagen Commercial Vehicle GAP Insurance, visit: www.insurewithvwcv.co.uk/gap-insurance

#### Servicing and support.

We're here to keep your business moving, with our range of three award-winning5 servicing and maintenance options, as well as free Roadside Assistance. Some exclusions apply. For more detail, please visit: www.volkswagen-vans.co.uk/aftersales

#### Fixed cost maintenance

This option is available for vehicles that are less than twelve months old and have covered less than 10,000 miles. It makes budgeting easier by splitting the cost of servicing into fixed monthly payments - whether you want Service only; Service and Maintenance; or Service, Maintenance and Tyres.

#### Fixed price servicing.6

If you can pay for more than one service upfront, we'll help by reducing your costs. Buy two upfront and you'll receive one interim and one full service at a discounted rate. Buy four and you'll receive two interim and two full services, with your next MOT also included. You can also spread the cost with monthly payments, helping you budget7.

If you're looking for freedom and flexibility with your servicing, it's good to know we're ready when you are. So with our third option, you can choose to pay for your services as and when you need them, with our National Service Pricing. Ask your Van Centre for an up-to-date pricing guide.

We understand the need to keep you mobile. That's why all new vans come with three-year, unlimited mileage roadside cover. Should the unexpected happen, one call gets you straight through to a team trained to help you through any breakdown or accident. Supporting you every day will be a team of vehicle technicians, fully-trained by Volkswagen and carrying the latest diagnostic equipment, specialist tools and parts.

#### Assistance benefits include:

- Assistance at home, by the roadside or place of work.
- Recovery to your preferred location.
- Onward travel, for you and your cargo.
- Cover 24 hours a day, 365 days a year.
- Free cover for three years (on new vehicles).
- Unlimited mileage.
- European cover.
- Option to extend cover beyond three years.

You can count on us long after you purchase your Transporter, thanks to its comprehensive three-year, 100,000 mile warranty. You choose Volkswagen because your business depends on it, year in, year out. While your Transporter is under warranty, we'll fix any defect in manufacture or workmanship free of charge, even if you purchase and service the vehicle at different Van Centres. Some exclusions apply and the vehicle must be cared for using the quidance in your owner's manual.

For more detail, please visit: www.volkswagen-vans.co.uk/aftersales.

#### Extended warranty.

You can also extend your warranty beyond the three-year, 100,000 mile period, choosing either Comprehensive or Major Component cover, as a one-off or monthly payment.

For more detail of cover levels, along with terms and conditions, please visit: www.volkswagencvwarranty.co.uk where you'll also be able to obtain a quote and purchase an extended warranty.

#### Paint and body warranty.

Your Transporter's exterior paintwork is covered against manufacturing defects for a period of three years, while its body sections and panels are covered against rusting through from the inside for twelve years. Some exclusions apply and the vehicle must be cared for using the guidance in your owner's manual.

#### The Van Centre network.

Our dedicated Van Centre network is at the core of everything we do and is always there to help. As a separate brand within the Volkswagen Group, it makes sense to make use of your nearest Van Centre - it's full of experts who understand your vehicle better than anyone else and can help you to get the most out of it.

Over 65 Van Centres and 30 Authorised Repairers, means you're only around 45 minutes on average from our door.

- 1 Volkswagen Commercial Vehicles Insurance and Volkswagen Commercial Vehicle Financial Services are trading names of Volkswagen Financial Services (UK) Limited, Brunswick Court, Yeomans Drive, Blakelands, Milton Keynes MK14 5LR, which is authorised and regulated by the Financial Conduct Authority (FCA). Registered in England and Wales number: 2835230. Volkswagen Financial Services (UK) Limited financial services register number is 311988
- 2 An offer of finance depends on certain conditions. Finance subject to status. Available to 18s and over. Terms and conditions apply. Volkswagen Commercial Vehicle Financial Services.
- 3 Volkswagen Commercial Vehicle Insurance is arranged by U K Insurance Business Solutions Limited and is underwritten by U K Insurance Limited. Calls may be recorded. Volkswagen Commercial Vehicle Financial Services is a trading name of Volkswagen Financial Services (UK) Limited ('VWFS UK'). Registered office: Brunswick Court, Yeomans Drive, Blakelands, Milton Keynes MK14 5LR, Volkswagen Insurance Service (Great Britain) Limited is an appointed representative of VWFS UK. VWFS UK is authorised and regulated by the Financial Conduct Authority. VWFS UK and U K Insurance Limited are not part of the same corporate group
- 4 Volkswagen Commercial Vehicle GAP Insurance is administered by Abraxas Insurance Administration Services and underwritten by MAPFRE Asistencia Compañìa Internacional de Seguros y Reaseguros, S.A. ('MAPFRE'). VWFS UK is not part of the same corporate group as MAPFRE and Abraxas Insurance Administration Services Limited.
- 5 Business Vans Awards 2014 and 2015: Best Service Package for Van Owners.

Technical

information

- 6 Class 4 MOT only. This option is available to all new and used vehicles up to seven years old with no mileage restrictions.
- 7 Pay monthly option eligible on vehicles with under 200,000 miles at point of activation.

Working with you

Assistance systems

Choose your van Transporter 6.1 panel van and kombi van

Transporter 6.1 chassis cab and dropside

Customised 4MOTION

Ontional equipment Rusiness Pack

Paint & upholstery Wheels

Infotainment

& connectivity

Price list

Finance options

Finance, servicing & warranties Accessories









Add extra style, protection and practicality to your van, while still keeping it 100% Volkswagen.

Accessories allow you to go beyond options and truly customise your van. You might want extra capacity with roof attachments or a tow bar, add cab technology or even convert a work van into a weekend leisure vehicle.

#### Keep it 100% Volkswagen.

There are big advantages to purchasing approved accessories from us. They have all been designed with your Volkswagen in mind, so they're a perfect match for fit and style. They're built to be rugged, reliable and long-lasting.

Most accessories include a two-year warranty, but the great news is that if you order and fit them when you purchase a new van, we may be able to extend that to three years to match your vehicle's warranty. Ask your Van Centre for more detail.

### Want to discover more?

Pop into your nearest Van Centre or call **0800 717 131.** 

4MOTION









warranties

















# The Transporter 6.1

This brochure supersedes all previous publications. Issue: 1 July 2021 www.volkswagen-vans.co.uk

Please note: Screen technology does not allow exact reproduction of the paint and upholstery colours. Some of the vehicles shown are European specification and may be fitted with optional equipment or accessories that are available at extra cost, or do not reflect current specification.

All data and specifications are in accordance with information available at the time of publication and are subject to change without notice.

Vehicles not currently in UK stock and customer order vehicles may take a number of weeks for delivery. Certain combinations of vehicle specifications and factory-fitted options are not compatible and therefore all orders received are subject to confirmation. Models, factory fitted-options and paint and upholstery options are subject to availability. Please check details and availability with an authorised Volkswagen Van Centre at the time of ordering.